BOURNE & BOND

For Repairing All Standard Made Guns, Rifles and Revolvers

Gun

Repair

Parts

Bourne & Bond Catalog No. 151

OUR FAMOUS "SUDDEN SERVICE" REPAIR DEPARTMENT

For over twenty-six years Bourne & Bond has specialized in furnishing parts and repairing all standard firearms. We offer you the advantages of these years of experience and training. When your gun is sent in to us, you are assured of the highest grade of workmanship—equal to that of the producing factory itself—and, in addition, a saving of many days' time. Our "Sudden Service" on repair jobs is famous throughout this section of the country. An order for parts is filled and sent out the same day order in received by us.

AUTHORIZED SERVICE STATION For Winchester Repeating Arms Co. Remington Arms Co. Browning Arms Co.

PLEASE OBSERVE THESE INSTRUCTIONS IN SENDING US ORDERS

When sending in a gun or part for repair, or replacement, be sure to tag it, on the inside of package, with your name and address, writing us a letter of instruction at the same time. We will in all cases, give you an estimate of cost before doing any repair work.

Shipments must be made by prepaid express. Remember, REVOLVERS cannot be sent by mail, although parts of same can be mailed. Always send us the part to be replaced, when possible—it insures your receiving the proper part wanted. In some cases you will note in catalog certain gun parts must be returned when ordering parts for them. Please read instructions given with each listing of parts and follow them exactly.

Minimum order handled is 25c. If you order only one small part, listed at less than 25c in catalog, you must inclose 25c for it.

Be sure your name and address is inside and outside every package sent to us.



INCORPORATED

640 South Fourth Street

Louisville, Kentucky

BOURNE & BOND GUN REPAIR SHOP

WE REPAIR ANY STANDARD-MAKE FIREARM

OFFICIAL SERVICE STATION

WINCHESTER REPEATING ARMS CO.

BROWNING ARMS CO.

REMINGTON ARMS CO.

Our shop is designated as an authorized official service station by The Winchester Repeating Arms Company, The Remington Arms Company, and Browning Arms Company. We carry a complete stock of parts for these makes of firearms.

SHOT GUNS RE-STOCKED

No. 1. Grade Re-Stock, plain checking, especially adapted for low-grade Hammer and Hammerless Guns. Price.....\$13 !

CHANGING OF DROP OF STOCK

We specialize in this work and are prepared to either straighten the stock or give it more drop with certain variations.

FITTING AND TESTING RIFLE SIGHTS

HAND MADE PARTS

The making of hand-made parts from rough steel requires a skilled mechanic. We are prepared to make main

REBORING SHOT GUN BARRELS AT THE MUZZLE, THEREBY MAKING A FULL CHOKE BARREL EITHER MODIFIED OR CYLINDER BORE

| Removing Choke Bore from a Single Barrel Gun | | £. |
|---|--|----|
| Removing Choke Bore from a Double Barrel Gun | | |
| Rechambering and fitting New Bushing in Chamber of 2 | 2 cal. Rifles 2 5 | 1 |
| Cutting off Shot Gun Barrels, refinishing and refittin | g sights of a Single Barrel Gun (except Automatics) 12 | |
| Cutting off Shot Gun Barrels, refinishing and refitting | sights of a Double Barrel Gun 2 E | Q. |
| Removing of dents in the barrels of a Shot Gun-cost | varies from\$1 50 to \$5 (| 1 |

RECOIL PADS FITTED

| We have an expert for fitting Rubber Recoil Pads, which includes the finishing work of the stock, thereby making a perf | fect f |
|---|---------|
| Akron Rubber Recoil Pad, fitted | . \$5 (|
| Jostam Anti-Flinch Recoil Pad, fitted | . 5 (|
| Hawkins Recoil Pad, fitted | |
| D-W Recoil Pad, fitted | . 5 (|
| Jostam 1 Layer Sponge Rubber Pad, fitted | . 31 |
| Jostam 2 Layer Sponge Rubber Pad, fitted | . 4 1 |
| Jostam 3 Layer Sponge Rubber Pad, fitted | . 50 |
| Cutting off of stock and refitting same with Recoil Pad | |
| The fitting of a pair of Lyman Ivory Shot Gun Sights | . 11 |
| The fitting of a Bradley Ivory Front Sight | |
| Cleaning lock and action of all standard make of Shot Guns, varying in price according to time required\$1 50 to | \$ 2 ! |
| Hand-made Fore-Ends, which includes supplying of the iron and wood part of all standard make of Guns, varying in | |
| price from | \$10 |
| | |

RENICKELING OR REBLUING REVOLVERS

Small Size Frame, Standard Make Revolver \$7 5 Medium Size Frame, Standard Make Revolver

TENNIS RACKET RESTRINGING

| No. | 6A—Monogram spiral tournament gut, fine gauge and for those players who want an extra fast racket for tournament —white with black spiral | | c |
|-----|--|-----|---|
| | 5A—Monogram service gut—green, white, orange or golden, split lambs gut | | |
| | 3A-Highest quality twisted silk and fibre. Looks like real gut with same resiliency, but longer wear-Colors, white, | | 1 |
| | green, orange | - 2 | 2 |
| No. | OA-Dayton steel strings for steel rackets only (8-day delivery from factory) | 5 | E |

GOLF CLUBS REPAIRED

Golf Club Shafts and Heads fitted; also re-wrapping and fitting Grips. Iron Clubs refinished-made like new.

SHIPPING INSTRUCTIONS

When sending any kind of work to us, you may send parcel post or paid express, in which event mark package for "Repai Department"; tag the article with your name and address and at the same time write us fully. Be sure to prepay. Revolver part may be sent by mail but entire revolvers must be sent by express.

Each. Net

Each. Net

.\$1 50

Each, Net

20

.20

20

50

EXTRACTORS

No. 81

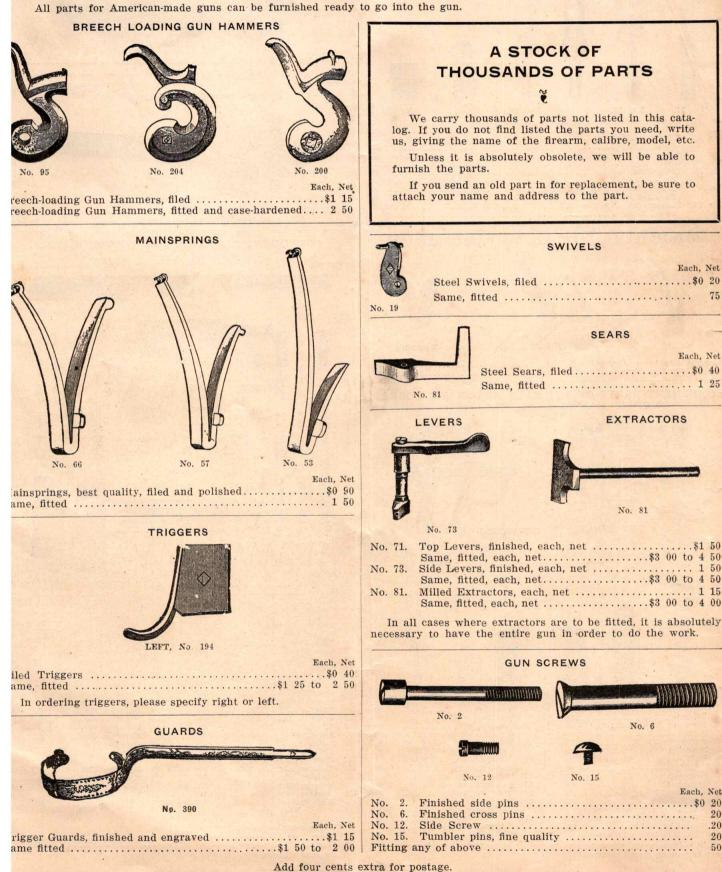
No. 6

75

GUN PARTS FOR REPAIRING

The parts listed here do not come fitted or case-hardened; they must be fitted by a gunsmith and are made for hand-made ins only. To fit them here, we must have the entire gun.

In ordering parts always send us the old parts for duplication. This is necessary because no two guns have part exactly alike. All parts for American-made guns can be furnished ready to go into the gun.





Add four cents extra for postage.

JISVILLE, KENTUCKY

S

 $10 \\ 11 \\ 12 \\ 13 \\ 14$

 $\begin{array}{r}
 15 \\
 16 \\
 17 \\
 18 \\
 19 \\
 \end{array}$

 $15 \\ 60 \\ 20 \\ 03 \\ 70 \\ 03 \\ 15 \\ 25 \\ 15 \\ 03 \\ 40 \\$

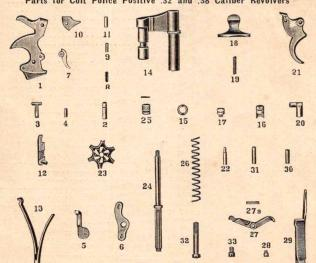
30

1 50

21

| BOURNE & BOND-640 S. FOURTH | STREET-LOUISVILLE, KENTUCKY 5 |
|--|--|
| Colt "Double Action" Revolvers, .38 and .41 Calibers | "Army" and "Navy" Double Action Colt Revolvers .38 and .41 Calibers |
| | |
| | 26 20 20 20 20 20 20 20 20 20 20 20 20 20 |
| | The above parts are suitable for all New Navy and New Army Revolvers |
| | made, excepting Nos. 32 and 33, which are adapted to the first model New Navy made without Cylinder Bolt or Automatic Safey Device. In ordering, give number of part. |
| 14 Guard \$2 25 25 Base Pin Catch Screw. \$0 10 Bitrap 2 00 26 Sear Screw 10 Ejector Tube 2 40 27 Gate Catch 10 Hammer 2 50 28 Ejector Tube Screw 10 Hammer 2 60 28 Ejector Tube Screw 10 Hammer 2 70 29 Front Strap Screw 10 Base Pin 35 30 Mainspring Screw 10 Base Pin 35 30 Mainspring Screw 10 Base Pin 40 31 Rear Guard Screw 10 Boit 90 34 Latch Screw 10 Batt 90 34 Latch Screw 10 Mainspring 75 37 Front Guard Screw 10 Mainspring 15 28 Rear Strap Screw 10 Ejector Rod and H'd 75 37 Front Guard Screw 10 Gate Spring | 1 Hammer \$2 70 22 Ejector and Ratchet \$1 20 2 Trigger 90 23 Ejector Rod 50 3 Trigger Pin 05 24 Ejector Head 25 4 Crane 3 75 25 Ejector Spring 15 5 Latch 275 26 Rebound Spring Pin 10 6 Latch Spring 10 27 Rebound Spring Pin 10 7 Latch Pin 10 28 Mainspring Set Serew 10 9 Hand and Hand Spring 60 30 Stock Screw 10 9 Hand and Hand Spring 10 32 Trigger, '89 Model 10 10 Strut Spring 10 32 Trigger, '89 Model 45 11 Strut Spring 10 32 Trigger, '89 Model 45 13 Hammer Stirrup 30 '89 Model 45 14 Hammer Stirrup Pin 10 Barrel 525 525 16 |
| Hammer Screw 10 Lock Frame Gate 125 Trigger Screw 10 Stocks, per pair 15 | |
| Base Pin Catch Nut 10 Escutcheons, per set 10 Automatic Co't Pistol, .32 Caliber, Pocket Model | |
| | 7 14 19 21 |
| | |
| 11 12 13 13 | |

| 00 | hand and hand spring, | |
|----|-----------------------|----|
| | '89 Model | 45 |
| | Barrel 3 | 75 |
| | Cylinder 5 | |
| | Swivel Stud | 50 |
| | Lock Frame | |
| | Stock, per pair 1 | |
| | Escutcheons, per set | |
| | Slide Plate 1 | 50 |
| | | |



| Specify in ordering whether "Police | Positive" or "Police Positive Special" |
|-------------------------------------|--|
| Hammer, complete\$2 50 | 22 Trigger Pin\$0 10 |
| Hammer Pin 10 | 23 Ejector and Ratchet 1 10 |
| Hammer Stirrup 30 | 24 Ejector Rod 45 |
| Hammer Stirrup Pin 10 | 25 Ejector Rod Head 20 |
| Safety 40 | 26 Ejector Spring 15 |
| Safety Lever 15 | 27 Bolt 75 |
| Strut 40 | 27a Bolt Spring 10 |
| Strut Spring 10 | 28 Bolt Screw 10 |
| Strut Pin 10 | 29 Rebound Lever 1 10 |
| Fifing Pin 25 | 30 Rebound Lever Pin 10 |
| Firing Pin Rivet 10 | 31 Stock Pin 10 |
| Hand 60 | 32 Stock Screws 10 |
| Main Spring 60 | 33 Side Plate Screw 10 |
| Crane 3 50 | Frame and Side Plate 17 00 |
| Crane Bushing 10 | Side Plate 2 25 |
| Crane Lock 25 | Cylinder 5 50 |
| Crane Lock Screw 10 | Barrel 3 40 |
| Latch 1 15 | Recoil Plate 10 |
| Latch Spring 10 | Stocks, Rubber, per pair 1 15 |
| Latch Pin 25 | Stocks, Checked Walnut, pr. 2 00 |
| Trigger 1 00 | Escutcheons, per set 10 |
| | |

| A ST | |
|--|------------------------------|
| P. M. | |
| aller | an " P |
| | all allos. |
| 2 15 | allon |
| | " allos |
| ul a | 100 m |
| | ~~~ ~~ · |
| 1000 10 | 2 (00) |
| 11 | Cel 100 |
| 1 557 | 2/1// 100/ |
| | 1101 11 |
| 27 | |
| 00000000000000000000000000000000000000 | NAAM A |
| Receiver\$12 75 | 20 Sear, Safety, and Trigger |
| Barrel 3 75 | Spring\$0 |
| Slide 4 50 Front Firing Pin 20 | 21 Mainspring |
| Rear Firing Pin 15 | 22 Plug 23 Plug Pin |
| Firing Pin Spring 03 | |
| Rear Sight 30 | 24 Ejector 25 Ejector Pin |
| Firing Pin Lock Pin 05 | 26 Retractor Spring |
| Shell Extractor | 27 Retractor Spring Guide |
| Shell Extractor Spring 05 | 28 Automatic Grip Safety 1 |
| Shell Extractor Pin 03 | 29 Automatic Safety Pin |
| Barrel Lock 75 | 30 Magazine Catch |
| Hammer 55 | 31 Magazine, complete with |
| Slide Lock Safety 60 | Follower and Spring 1 |
| Hammer Roll 05 | 32 Magazine Follower |
| Hammer Roll Pin 03 | 33 Magazine Spring |
| Trigger 1 15 | 34 Scales, right and left |
| Sear | hand 1 |
| Safety 60 Sear and Safety Pin 03 | 35 Scale Screw |
| Sear and Safety Pin 03 | Escutcheons, per set |
| | |

PRICE LIST OF PARTS OF SMITH & WESSON REVOLVERS AND TARGET PISTOLS

| PISTOLS | | | | | | | | |
|---|------------|---------------|--------------------|-------------|---|--------------------------|---------------------|--|
| 323822—32323238SafetySafetySafetyHeavyHandHandHam-Ham-Ham-HeavyFrameHoliceHandMrelessMrelessFrameMrelosHandHeavy | | | | | | | | |
| Barrel | \$8.00 | \$8.70 | *\$7.40 | *\$7.40 | *\$6.50 | *\$8.70 | *\$9.70 | |
| Barrel Complete | | | | | | | | |
| Barrel Catch Barrel Catch Cam | .90 .40 | 1.30 | | | | | | |
| Barrel Catch Cam Spring | .20 | .20 | | | | | | |
| Barrel Catch Center Piece | | | | | | | | |
| Barrel Catch Screw Barrel Pin | .10 | .10 | | .10 | | | | |
| Base Pin | .60 | .60 | | | | | | |
| Base Pin Bolt (fully assembled) Bolt Plunger | | ••••• | 1.20 | 1.20 | 1.20 | 1.20 | 1.40 .30 | |
| Bolt Spring | | | .20 | | .20 | .20 | .20 | |
| Bolt Screw | | | .10 | .10 | .10 | .10 | .10 | |
| Center Pin Center Pin Collar | | | .30 | .30 | .35 | .60 | .70 .10 | |
| Center Pin Spring | | | .20 | .20 | .20 | .20 | .20 | |
| Center Pin Washer | 3 50 | 4 50 | 4.50 | 4.50 | 5.00 | 5.50 | .10 6.50 | |
| Cylinder Cylinder Stop Cylinder Stop Plunger | 1.00 | 4.50 1.20 | .60 | .60 | .60 | .60 | .70 | |
| Cylinder Stop Plunger | | | .10 | .10 .10 | $\begin{array}{c} .10\\ .10\end{array}$ | .10 | .20 | |
| Cylinder Stop Screw Cylinder Stop Spring | | | .10 | .10 | .10 | .10 | .10 | |
| Cylinder Stop Stud | | | .10 .30 .60 | .30 .60 | .30 | .30 | .40 | |
| Extractor Extractor Bushing | | .60 | .60 | .60 | .75 | 1.20 | 1.20 | |
| Extractor Cam | .40 | .40 | | | | | | |
| Extractor Cam Catch | | .30 | | | | | | |
| Extractor Cam Catch Spring Extractor Collar | | .10 | .10 | .10 | | .10 | .10 | |
| Extractor Post Extractor Rod | | | | | .10 | | | |
| | | | .60 | .60 | .70 | .60 | .70 | |
| Extractor Spring | .20 | .20 .30 | .20 | .20 | .70 .30 .20 | .20 | .30 | |
| | | .30 .20 | | | | | | |
| Firing Pin Firing Pin Bushing | .20 | .30 | | | | | | |
| Firing Pin Spring | .20 | .20 | | | | | | |
| Fly Fly Spring | | | | | | | | |
| Frame Frame Lug | 8.00 | 8.50 | 9.50 .40 .60 | 9.00 | 9.00 | 11.00 | 14.30 | |
| Frame Lug Gas Ring | .60 | | .40 .60 | .40 | .40 | .40 | .40 | |
| Hammer | 80 | .80 | 2.00 | | 1.70 | 2.00 | 2.50 | |
| Hammer Nose | 1 | | | .30 | .30 | .30 | .40 | |
| Hammer, Nose and Rivet | .30 | .40 | .30 | 2.00 | 2.00 | 2.30 | 2.90 | |
| Hammer Stud Nut | .20 | .20 | | | | | 1.505.001.006 | |
| Hammer, Nose and Rivet Hammer Stud Hammer Stud Nut Hand Hand Lever Hand Lever | .60 | .60 | .60 | .60 | .60 | .80 .30 | 1.20 | |
| Hand Lever Spring | | | .10 | .10 | .10 | .10 | .20 | |
| Hand Spring | .20 | .20 | | | | | | |
| Joint Pivot Screw | .10 | .10 | | | 1 | | | |
| Hammer Stud Nut Hand Hand Lever Hand Lever Spring Joint Pivot Joint Pivot Screw Locking Bolt Locking Bolt Locking Bolt Knob Locking Bolt Plunger | | | .60 | .60 | .60 | .60 | .70 | |
| Locking Bolt Plunger | | | | | A second in the second | The second states of the | .20 | |
| Locking Bolt Spring Main Spring Rebound Slide Rebound Slide Spring Rebound Slide Stud | 1 | | .20 | .20 | .20 | .20 | .20 | |
| Main Spring Rebound Slide | .60 | .60 | 1.20 | 1 20 | 1 20 | 1.30 | 1.40 | |
| Rebound Slide Spring | | | .40 | .40 | .40 | .60 | 1.20 | |
| Rebound Slide Stud | 20 | | .30 | .30 | .30 | | .40 | |
| Safety Latch Safety Latch Spring Safety Lever | .60 | .60 | | | | | | |
| Safety Lever | 1.20 | 1.20 | | | | | | |
| Screws (all kinds) Sear, Front | 10 | 1.00 | .10 | | | .10 | 10.10 | |
| Sear, Rear | .1 .80 | 1.20 | 1 | | | | | |
| Sear Spring Side Plate | | .70 | .10 | 1.10 | .10 | 1.20 | 1.20 | |
| Side Plate | | .40 | 1 | . .40 | 1 | | | |
| Sight, Target, Front Sight, Bead Target Front | | | 1.40 | 1.40 | | 1.50 1.50 | 1.40 1.40 | |
| Sight, Rear Slide | | | .60 | .60 | 1 | 60 | .60 | |
| Sight, Rear Target, Complete | | .60 | 2.50 | 2.50 | | | 2.50 | |
| Split Spring Stirrup | . 60 | .60 | .60 | .60 | .60 | .60 | .70 | |
| Stocks (right or left) | . 60 | .60 | 1 .60 | .60 | 1 .60 | 1 .70 | 1 .80 | |
| Stocks, Target (right or left) Stock Pin | | .10 | $ 1.20 \\ .10$ | .10 | . 1.20 | 1.20 | .10 | |
| Thumb Piece | | | .60 | .60 | .60 | .60 | 1 .60 | |
| Thumb Piece Nut Trigger | 1.50 | 1 1.50 | 20 | .20 1.20 | .20 | .20 | .20 1.80 | |
| Trigger Guard | | 1.30 | 1 | | | | .1 | |
| Trigger Lever | | | . .40 | .40 | .40 | .60 | .70 | |
| Trigger Pin Trigger Spring | | 1 .10 | .40 | .40 | .40 | .60 | 1.20 | |
| Trigger Stud | .1 | | 30 | .30 | .30 | .30 | .40 | |
| Yoke Yoke Cam | | | . 2.50 | 2.50 | 2.50 | 2.50 | 3.00 1.20 | |
| Yoke Stop | | .1 | . .20 | .20 | .20 | .20 | .20 | |
| Yoke Stop Spring | | | 10 | .10 | .10 | .10 | .10 | |
| | | States Inches | - | - | and the second | | | |


Note 1.--32 Cal. Winchester parts same price as 38 Hand Ejectors. *Hand Ejector model Barrels not furnished separately. Can be supplied only when fitted at factory.

SPECIAL NOTICE. The smallest repair part order that we can profitably handle is 25 cents. This means if you want only one article and it is listed at a price lower than 25 cents, you will be obliged to remit 25 cents for it, this being the minimum mail order that we can handle for repair parts.

PRICE LIST OF PARTS

OF THE

Harrington & Richardson Automatic, Police Automatic, Premier and Bicycle Revolvers



| 1 | Frame | \$2 | 50 | | 19 | Sight |
|----|---------------------------|-----|----|------|----|--------------------------|
| 2 | Barrel, 3¼ inch | | | 20.0 | 20 | Lifter |
| | Barrel, 4 inch | 2 | 60 | | 21 | Lifter Pin |
| | Barrel, 5 inch | 2 | 95 | | 22 | Lever |
| | Barrel, 6 inch | 3 | | 0 | 23 | Lever Spring |
| 3 | Guard | | 75 | 200 | 24 | Cylinder Catch |
| 4 | Cylinder, complete | 2 | | 1-1 | 25 | Trigger |
| 5 | Extractor | - | 75 | | 26 | Trigger Spring |
| 6 | Cylinder Catch Bolt | | 15 | | 27 | Trigger Pin |
| 7 | Cylinder Catch Bolt | | 20 | | 28 | Sear |
| | Spring | | 05 | | 29 | Sear Spring |
| 8 | Cylinder Catch Bolt Screw | | 05 | 100 | 30 | Guard Pin |
| 9 | Barrel Catch | | 40 | | 31 | Friction Spring |
| 10 | Barrel Catch Spring | | 10 | | 32 | Hinge Screw |
| 11 | Barrel Catch Spring Screw | | 10 | | 33 | Main Spring |
| ** | Barrel Catch Spring Serew | | 10 | | 34 | Stock, right |
| | Follower | | 05 | | 35 | Stock, left |
| 12 | Barrel Catch Screw | | 10 | | 36 | Escutcheon Thread |
| 13 | Quill | | | | 37 | Escutcheon Head |
| 14 | Quill Pin | | 05 | | 38 | Stock Screw |
| 15 | Extractor Extension | | 10 | | 39 | Stock Pin |
| 16 | Extractor Spring | | 10 | 1 | 40 | Hook |
| 17 | Hammer | | 60 | 1 | 41 | Hook Spring |
| 18 | Hammer Screw | | 10 | 1 | 41 | Target Grip Stocks, hard |
| 10 | mammer berew | | 10 | 1 | | rubber |
| | | | | | | 1 uober |

7

\$0

 $\begin{array}{c} 10\\ 25\\ 05\\ 15\\ 10\\ 20\\ 50\\ 15\\ 05\\ 05\\ 10\\ 10\\ 20\\ 20\\ 10\\ 10\\ 05\\ 30\\ 10\\ \end{array}$

1 00

820

are

CILIN

05


 $\begin{array}{c} 05\\ 50\\ 05\\ 20\\ 10\\ 05\\ 10\\ 15\\ 05\\ 10\\ 25\\ 10\\ 10\\ 10\\ 10\\ \end{array}$

56789

MERICAN, SAFETY HAMMER, YOUNG AMERICA, YOUNG AMERICA SAFETY HAMMER, VEST POCKET SAFETY HAMMER, H. & R. BULL DOG, AND YOUNG AMERICA BULL DOG DOUBLE ACTION REVOLVERS

| 1 | A1 00 | | |
|-----------------------|----------|----|---------------------|
| 1 Barrel, 2½ inch . | | 17 | Friction Pin \$0 |
| Barrel, 4½ inch | 1 35 | 18 | Friction Pin Spring |
| Barrel, 6 inch | 1 70 | 19 | Guard |
| 2 Cylinder | 1 00 | 20 | Guard Pin |
| 3 Center Pin | 15 | 21 | Stock, right |
| 4 Center Pin Catch | | 22 | Stock, left |
| 5 Center Pin Catch S | oring 05 | 23 | Stock Screw |
| 6 Center Pin Catch Pi | n 05 | 24 | Stock Pin |
| 7 Hammer | 50 | 25 | Escutcheon Head |
| 7½ Safety Hammer | 50 | 26 | Escutcheon Thread |
| 8 Hammer Screw | | 27 | Sear |
| 9 Lifter | | 28 | Sear Spring |
| 10 Lifter Pin | | 29 | Sear Pin |
| 11 Lever | | 30 | Sight |
| 12 Lever Spring | | 31 | Gate |
| 13 Trigger | 50 | 32 | Gate Spring |
| 14 Trigger Spring | 10 | 33 | Gate Spring Screw |
| 15 Trigger Pin | 05 | 34 | Gate Screw |
| 16 Main Spring | | | |
| spring | | | |

The numbers and prices of similar parts of H. & R. Double Action, Model 1904, Model 1905, and Model 1906, are the same as given above. Be sure to mention NAME stamped on revolver.




Repair Parts For HARRINGTON & RICHARDSON

Single Barrel Gun

| Guard \$0 | 60 1 | 23 | Trigger Spring Screw | \$0 10 |
|-----------------------|------|-----|---------------------------|--------|
| Top Lever | 40 | 24 | Trigger Pin | C5 |
| Locking Bolt Rocker | 30 | 25 | Hammer Pin | 10 |
| Top Lever Screw | 10 | 26 | Main Spring | 25 |
| Ejector | 30 | .27 | Main Spring Guide | 25 |
| Ejector Spring | 15 | 28 | Locking Bolt | 40 |
| Ejector Latch | 20 | 29 | Locking Bolt Spring | 15 |
| Ejector Latch Pin | 10 | 30 | Locking Bolt Spring | |
| Ejector Latch Spring | 10 | | Guide | 10 |
| Ejector Stop Pin | 10 | 31 | | 05 |
| Joint Screw, complete | 65 | 32 | Joint Pin, complete | 65 |
| Firing Pin | 20 | 34 | Sight | 10 |
| Firing Pin Screw | 10 | | Fore-end Stock, complete. | 1 50 |
| Hammer | 60 | | Butt Stock, complete | 3 00 |
| Trigger | 50 | | Butt Plate | 60 |
| Trigger Spring | 10 | | | |

HARRINGTON & RICHARDSON PARTS FOR 22 AND 32 CAL. H. & R. "PREMIER" REVOLVERS

1 Fromo




8

| T | Frame | 50 |
|----|-----------------------|----|
| 2 | Barrel, 2 or 3 inch 2 | 25 |
| | Barrel, 4 inch 2 | 60 |
| | Barrel, 5 inch 2 | 95 |
| | Barrel, 6 inch 3 | 30 |
| 3 | Guard | 75 |
| 4 | Cylinder, complete 2 | 00 |
| 5 | Extractor | 75 |
| 9 | Barrel Catch | 40 |
| 10 | Barrel Catch Spring | 10 |
| 11 | - outon opring boren | 10 |
| | Barrel Catch Spring | |
| | Follower | 05 |
| 12 | Barrel Catch Screw | 10 |
| 13 | Quill | 25 |
| 14 | Quill Pin | 05 |
| 15 | Extractor Extension | 10 |
| 16 | Extractor Spring | 10 |
| 17 | Hammer | 60 |
| 18 | Hammer Screw | 10 |
| 19 | Sight | 10 |
| 20 | Lifter | 25 |
| 21 | Lifter Pin | 05 |
| | | |

| 22 | Lever\$0 |
|----|--------------------------------------|
| 23 | Lever Spring |
| 25 | Trigger |
| 26 | Trigger Spring |
| 27 | Trigger Pin |
| 28 | Sear |
| 29 | Sear Spring |
| 30 | Guard Pin |
| 31 | Friction Spring |
| 32 | Hinge Screw |
| 33 | Main Spring |
| 34 | Stock, right |
| 35 | Stock, left |
| 36 | Escutcheon Thread |
| 37 | Escutcheon Head |
| 38 | Stock Screw |
| 39 | |
| 40 | Hook |
| 41 | Hook Spring |
| 44 | Cylinder Stop-Frame Part |
| 45 | Frame Part Screw |
| | Target Grip Stocks, hard rubber 1 |

IVER JOHNSON AND UNITED STATES REVOLVERS PARTS FOR 22, 32 AND 38 CAL. OLD MODEL

Iver Johnson Safety Hammer and Safety Hammerless Automatic Revolvers-Also United States Revolvers.



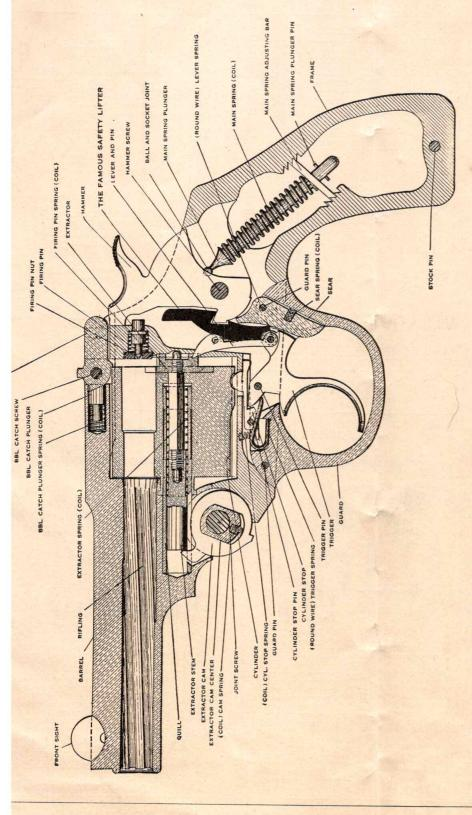
| Name | No. | Co | st | Name | No. | Cos |
|---|---|------|----------|----------------------|-------|-----|
| Frame | B501 | \$2 | 30 | Barrel Catch | A541 | 180 |
| Firing Pin | A202 | 1 | 10 | Barrel Catch Plunger | A149 | 40 |
| Firing Pin Nut | A203 | 1881 | 10 | Barrel Catch Spring | A543 | 1 1 |
| Firing Pin Stop Pin | | 1 | 05 | Barrel Catch Screw | A544 | |
| Firing Pin Spring | A205 | | 05 | Joint Screw | A548 | 1 |
| Stock Pin | A106 | | 05 | Guard | | |
| Stocks- | | | | Guard Screw | A150 | |
| Rubber-Left | | | 45 | Guard Pin, Rear | A552 | 1 |
| Rubber-Right | | | 45 | Cylinder | A553 | 11 |
| *Perfect—Left | | 1 | 00 | Cylinder-Complete | A553A | 11 |
| *PerfectRight | | | 00 | Extractor | A554 | 1 . |
| Pearl-Left | A513 ' | | 00 | Extractor Stem | A555 | |
| Pearl-Right | A514 | 3 | 00 | Extractor Spring | A556 | 1 0 |
| Head Escutcheon for | 24.2 | 1 | | Extractor Cam | A557 | |
| Rubber and Perfect | and the second se | 1.2 | 1 | Extractor Cam Center | | |
| Stocks | A119 | | 10 | | | 1 |
| Pearl Stocks | A120 | | 10 | Extractor Cam Spring | A159 | 1 (|
| Thread Escutcheon for | and the second | 1.5 | 1.1 | Quill | A560 | |
| Rubber and Perfect | | 1.5 | - | Ovlinder Friction | | |
| Stocks | A121 | | 10 | | A563 | 1 |
| Pearl Stocks | A122 | 189 | 10 | Hammer | B567 | |
| Stock Screw for- | | 1.00 | | Hammer Screw | B569 | |
| Rubber Stocks | A523 | 1.5 | 10 | Main Spring | A570 | |
| Perfect Stocks- | | | | Lever and Pin | A 574 | |
| Upper | E523 | | 10 | Lever Spring | A575 | (|
| Perfect Stocks- | 1.04 | | | Lifter | B576 | 1 1 |
| Lower | A524 | - | 10 | Differ A III | A177 | (|
| Pearl Stocks | A525 | 1 | 10 | Sear | | 1 1 |
| 2 inch | 3.88.83 | 0 | FO | Sear Spring | | (|
| | | | 50 | Trigger | B580 | 1 |
| 3 inch | | | 70 | Trager opting | A581 | (|
| $ \begin{array}{cccccccccccccccccccccccccccccccccccc$ | A533 | | 75 | 1118801 1 111 | A552 | (|
| 5 inch | A555 | | 90 | | B583 |] |
| 6 inch | A590 | | 10 | Safety Catch Pin | B284 | (|
| Sight | A540 | | 30 10 | Safety Catch Spring | | 0 |
| Jigut | A040 | | 100 | Frame Cap | B586 |] |
| | | | 1 | Frame Cap Pin | B587 | C |

When ordering parts that are supplied in both nickel and blue finish, always state which finish is desired.

ADD FOUR CENTS EXTRA FOR POSTAGE.

The Bourne & Bond Gun Catalog Illustrates the Latest Models, Guns, Pistols, etc. It will be Mailed to You—Free—upon Request. Just Ask for A "B. & B. Gun Catalog."

PARTS FOR NEW MODEL IVER JOHNSON SAFETY HAMMER AUTOMATIC REVOLVER



Specify whether parts are wanted for 22, 32 or 38 Calibre Revolver.

9

| Name | No. | Cost |
|--|--------------------------|---|
| Frame Firing Pin Firing Pin Nut | C301 A202 | \$3 50 10 |
| Firing Pin Stop Pin Firing Pin Spring | A203 A205 | 10 05 05 |
| Stock Pin Stocks— Rubber—Left | C106 | 05 45 |
| Rubber—Right *Perfect—Left *Perfect—Right | C308 C309 C310 | $ \begin{array}{r} 45 \\ 1 00 \\ 1 00 \end{array} $ |
| Pearl—Left Pearl—Right Western Walnut | C313 C314 C315 | $ \begin{array}{r} 3 & 00 \\ 3 & 00 \\ 2 & 50 \end{array} $ |
| Western Walnut Checkered Head Escutcheon for Rubber and Perfect Stocks | C316 | 3 25 |
| Pearl Stocks Thread Escutcheon for | A119 A120 | 10 10 |
| Rubber and Perfect Stocks Pearl Stocks Stock Screw for | A121 A122 | 10 10 |
| Rubber Stocks Perfect Stocks—Upper Perfect Stocks—Lower | A523 E523 A524 | 10 10 10 |
| Pearl Stocks Walnut Stock End Screw Walnut Stock End Screw Escutcheon | A525 C126 C127 | 10 10 10 |
| Barrels— 2-inch 3 inch | C530 | 2 50 2 70 |
| 3¼ inch 4 inch 5 inch | C533 C535 C537 | 2 75 2 90 3 20 |
| 6 inch | C538 C340 | 3 50 10 |
| Barrel Catch Plunger Barrel Catch Spring | C341 A142 A543 | 40 10 05 |
| Joint Screw | A544 A548 C349 | 10 10 45 |
| Guard Pin, Front Guard Pin, Rear Cylinder | C351 A552 C553 | 05 05 1 40 |
| Extractor Stem | C553A A554 A555 | 1 75 20 10 |
| Extractor Spring Extractor Cam Extractor Cam Center | A556 C357 C158 | 05 15 |
| Extractor Cam Center Spring Quill Cylinder Stop | C159 C360 | 15 05 30 |
| | C164 B587 C166 | 15 05 05 |
| Regular Semi-Hammerless | C367 C368 | 40 45 |
| Main Spring Tongion Adjusting Des | A569 C370 C171 | 10 10 10 |
| Main Spring Ball Plunger Main Spring Ball Plunger Pin Lever and Pin | C172 C173 A574 | 15 05 15 |
| Lever Spring Lifter | A575 C376 C378 | 05 30 20 |
| Sear Spring Trigger Trigger Spring | C179 C380 C181 | 05 45 |
| Trigger Pin | A552 | 05 05 |

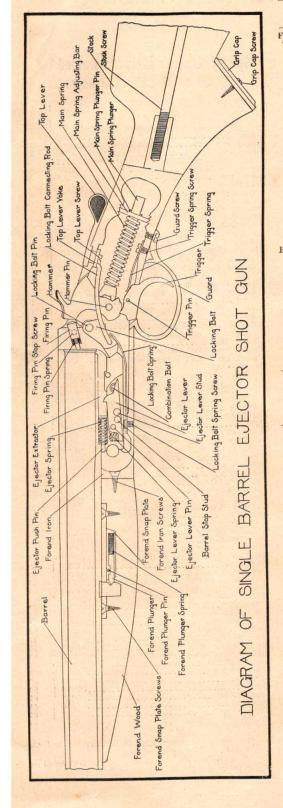
*Perfect Stocks are of genuine hard rubber and are larger than Rubber Stocks.

Specify whether parts are wanted for a nickeled or blued revolver.

The New Postal Laws prohibit the mailing of firearms, but this does not apply to parts for firearms. In sending money for ts always include enough to cover postage on same. If you send us the entire firearm for replacement of parts it must be sent Express, Prepaid and returned to you by Express, Collect.

COMPONENT PARTS OF IVER JOHNSON CHAMPION SINGLE BARREL SHOTGUI

(Specify whether for 12, 16 or 20 Gauge Gun.)




10

| Name | No. | Cost | Name | Nc. | Cos |
|--------------------------------|----------------|------------|--|--------------|---------|
| FRAME GROUP | | | | | |
| *Frame | P601 | \$4 50 | BARREL GROUP | | |
| Firing Pin | P102 | 10 | Barrel only | Deac | \$4 |
| Firing Pin Spring | P1021 | 05 | 26 inch | P826 P828 | φ± 4 |
| Firing Pin Stop Screw | P2022 | 10 | 28 inch | | 4 |
| Top Snap Lever | P104 | 20 | 30 inch | P830 | 4 |
| Top Snap Lever Yoke | P1041 | 10 | 32 inch | P832 | 5 |
| Top Snap Lever Yoke Screw | P1042 | 10 | 34 inch | | 5 |
| Compensating Locking Bolt | P105 | 25 | 36 inch | | 0 |
| Locking Bolt Pin | P1051 | 05 | Sight, Front | P140 | |
| Locking Bolt Spring | P1052 | 05 | Non-Ejector Extractor | P7411 | |
| Locking Bolt Spring Screw | P1053 | 10 | Ejector Extractor | P7412 | |
| Locking Bolt Connecting Rod | P1054 | 10 | Ejector Spring | P143 | |
| Hammer | P1091 | 30 | Ejector Stop Pin | P144 | |
| Hammer Pin | P1095 | 05 | Ejector Lever and Stud | P545 | |
| Main Spring | P112 | 15 | Ejector Lever Pin | P1451 | 1 |
| Main Spring | and the second | 1 Sec. | Ejector Lever Spring | P1452 | 1 |
| Tension Adjusting Bar | P1121 | 10 | Ejector Push Pin | ·***** | 1.5 |
| Main Spring Plunger | P1122 | 20 | Barrel Stop Stud | P147 | 115 |
| Main Spring Plunger Pin | P1123 | 05 | Combination Bolt | P148 | |
| Trigger | P1131 | 25 | when the state of the shirt of the set | 1.1.1.1.21 | |
| Trigger Pin | P1135 | 05 | 이는 사망 안 같이 있는 것은 것이 가지 않는 것이 좋아요. 이 것 | | |
| Trigger Spring | P1136 | 05 | FOREND GROUP | | |
| Trigger Spring Screw | P1137 | 10 | Forend (Complete) | P651A | 2 |
| Guard | P115 | 35 | Forend, Wood | P651 | 11 |
| Guard Screw | P1151 | 10 | Forend, Iron | P1522 | |
| BARREL GROUP | 1.00 | 12 17 80 | Forend Iron Screw (2) | P1533 | 1 |
| Barrel, Non-Ejector (Complete) | Cherry Charles | 10 Marsh | Forend Snap Plate | P155 | 1 |
| 26 inch | P826N | 5 00 | Forend Snap Plate Screw | P1551 | 1 |
| 28 inch | P828N | 5 00 | Forend Plunger | P156 | 1 |
| 30 inch | P830N | 5 00 | Forend Plunger Pin | P1561 | 1 |
| 32 inch | P832N | 5 00 | Forend Plunger Spring | P1562 | Read I |
| 34 inch | 1 | 5 50 | | 122 | |
| 36 inch | | 6 00 | | 1.14 | 1 |
| Barrel, Ejector (Complete) | | A CONTRACT | BACK STOCK GROUP | | 1 |
| 26 inch | P826E | 5 50 | **Back Stock (Complete) | P681A | 4 |
| 28 inch | P828E | 5 50 | **Back Stock, Wood | P681 | 3 |
| 30 inch | P830E | 5 50 | Back Stock Screw | P185 | 1 |
| 32 inch | P832E | 5 50 | Back Stock Screw Washer | P1851 | 1.00 |
| 34 inch | | 6 00 | Butt Plate | P686 | 1 |
| 36 inch | | 0 50 | Butt Plate Screw (2) | P1861 | 1 |
| | | | · · · · · · | | |

Asterisk (*) preceding a part name indicates that complete gun must be returned to us to have that part fitted. Double asterisk (**) indicates that Back Stock only must be returned to us for correct duplication.

PARTS FOR STEVENS "LITTLE SCOUT" RIFLE NO. 141/2



BARGAIN PRICES ON SECOND-HAND GUNS, RIFLES AND REVOLVERS

These firearms were traded in to us on new guns and we offer them at unusually attractive prices. They have been re-co ditioned in our shop and are in first-class shape. Send for list describing and pricing these bargain guns.


BOURNE & BOND-640 S. FOURTH STREET-LOUISVILLE, KENTUCKY SEND OLD PART AS SAMPLE PARTS FOR STEVENS' "FAVORITE" RIFLE NO. 17 AND 27 Each Each Barrel with Sights: For No. 17 \$6 94 For No. 20 5 63 50 For No. 27 7 50 19 20 21\$0 15 Lever Bushing Lever Screw Link Link Pin 'or No. 20 5 63 'or No. 27 7 50 rel without Sights: 7 50 For Nos. 17 and 20 5 63 Breech Block 125 Breech Block Screw 15 Butt Plate, Rubber 63 Butt Plate, Screw 15 Dummy Screw 15 Ejector Spring 16 Ejector Spring Plunger 20 Extractor 94 Firing 12 Fore-end (complete) 13 15 32 Mainspring Mainspring Plunger (complete) Mainspring Plunger seat Mainspring Plunger Screw Barrel 6-9 Screw Mainspring Plunger Pin Stock with Butt Plate 4 Take-down Screw 50 75 15 $27 \\ 28 \\ 29 \\ 30 \\ 31$ Trigger Spring Trigger Spring Screw. Trigger Spring Screw. Front Sight, Rocky Mountlain Rear Sight Mountlain Rear Sight, Sporting (complete) Rear Sight Step only.. 16 25 Lever 1 38 34 NUMBER OF 16-29 When ordering parts give the caliber and model of the rifle for which part is required. The minimum charge for any component part, including postage, is 10 cents.

OF STEVENS' "CRACK SHOT" PARTS RIFLE NO. 26


| 1 | Barrel with Sights \$3 | 13 1 | 17 | Hammer Screw\$0 | 15 |
|-----|------------------------|------|-----|-------------------------|----|
| 2 | Barrel Screw | 20 | 18 | Lever | 94 |
| 3 | Butt Plate | 44 | 19 | Lever Pin | 15 |
| 4 | Butt Plate Screw | 15 | 20 | Lever Pin Roll | 15 |
| 5 | Breech Block, 22 1 | 00 | 21 | Lever Pin Roll Screw. | 15 |
| 6 | Breech Block, 32 1 | 00 | 22 | Mainspring | 20 |
| 7 | Breech Block Screw | 15 | 23 | Mainspring Plunger | 15 |
| 8 | Breech Block Plunger | 15 | 24 | Mainspring Plunger | |
| 9 | Breech Block Plunger | 1000 | | Sleeve | 15 |
| | Spring | 15 | 25 | Stock with Butt Plate 2 | 82 |
| 10 | Extractor, 22 | 38 | 26 | Stock Bolt | 20 |
| 10a | Extractor, 32 | 38 | 27 | Stock Bolt Nut | 15 |
| 11 | Frame 2 | 19 | 28 | Take-Down Screw | 38 |
| 12 | Fore-end | 63 | 29 | Trigger | 50 |
| 13 | Fore-end Screw | 15 | 29a | Trigger Spring | 20 |
| 14 | Firing Pin | 25 | 30 | Trigger Screw | 15 |
| 15 | Firing Pin Pin | 15 | 31 | Sight, Front | 20 |
| 16 | Hammer | 63 | 32 | Sight, Rear | 32 |
| | | | | | |

part

-When ordering parts give caliber and number of rifle for which rt is required. The minimum charge for any component part, including postage, is 10 cents.



COMPONENT PARTS, STEVENS' No. 70 "VISIBLE LOADING" REPEATING RIFLE



| 1 | Action Pin\$0 | 20 |
|-----|-------------------------|----|
| 2 | Action Pin Screw | 10 |
| 2A | Barrel without Sights 5 | 25 |
| 2B | Barrel with Sights 6 | 25 |
| 3 | Breech Block 2 | 00 |
| 4 | Butt Plate | 50 |
| 5 | Butt Plate Screw | 10 |
| 6 | Extractor (right) | 35 |
| 7 | Extractor (left) | 35 |
| 8 | Extractor Screw | 10 |
| 9 | Extractor Spring | 10 |
| 9A | Extractor Spring Pin | 10 |
| 10 | Firing Pin | 50 |
| 11 | Frame 4 | 50 |
| 12 | Hammer | 85 |
| 13 | Hammer Screw Nut | 20 |
| 14 | Hammer Lock | 60 |
| 14A | Hammer Lock Spring | 10 |
| 14B | Hammer Lock Spring | |
| | N. S | 10 |
| 15 | Hammer Lock Screw | 10 |
| 16 | Hammer Lock Dummy | |
| | Screw | 10 |
| 17 | Lifter | 35 |
| 18 | Lifter Pin | 10 |
| 19 | Locking Cam Sleeve | 60 |
| 21 | Magazine Mount (front) | 40 |
| 22 | Magazine Mount (rear) | 40 |
| 23 | Magazine Tube (out- | |
| | side) 1 | 00 |
| | | |

| 24 | Magazine Tube inside \$1 | 00 |
|----------|--|----------|
| 25 | Magazine Fol- | 00 |
| | lower com- | 15 |
| 26 | Magazine plete | |
| | Spring \$1.40 Magazine Plug | 25 |
| 27 | Magazine Plug | 20 |
| 28 | Magazine Plug | - |
| | Pin) | 10 |
| 29 | Mainspring | 25 |
| | Mainspring Plunger Bracket | |
| | Bracket | |
| 30 | Mainspring Plunger | 50 |
| | Wire Mainspring Plunger | |
| | Stud | |
| 1 | | 10 |
| 31A | Mainspring Screw Stock with Butt Plate. 3 | 75 |
| 12 | Slide Handle, Wood | |
| | only | 85 |
| 33 | Slide Handle Bar 2 | 00 |
| 34 35 | Slide Handle Screw | 10 |
| 55 36 | Tang Screw | 10 60 |
| 37 | Trigger | 60 |
| 38 | Trigger Spring Screw. | 10 |
| 39 | Trigger Pin | 10 |
| 0 | Sporting Rear Sight | 75 |
| 1 | Trigger Spring Screw. Trigger Pin Sporting Rear Sight Sporting Rear Sight | |
| 12 | Step Front Sight | 20 |
| 13 | Front Sight | 75 |
| 10 | Mainspring Plunger Seat | 20 |
| 14 | Dummy Screw | 10 |
| 5 | Slide Handle Es- | 10 |
| | cutcheon | 10 |
| | 38 m | |
| | | |

L. C. SMITH HAMMERLESS PARTS

All prices net. Add postage. When ordering give serial number of gun.

| PA | RT PRICE | PART PRIC | E | | | | - 0 | |
|----|-------------------------------|---|------|--|-----------------|-----|--|------------|
| 1 | Bolt | 22 Safety-spring, New Style\$0 3 73 Safety-stud, Old Style 5 | 30 L | | M : | 6 | Ø, | |
| 3 | Bridle 35 | 24 Safety-stud, New Style 5 | 50 | A State of the second s | 3 | 1 . | | |
| 4 | Bushing 35 | | 50 | 12 | 1 | | THE REAL PROPERTY OF | NOIN STATE |
| 5 | Butt-plate 1 25 | 26 Trigger-spring 2 | 25 | | 11 16 | | | |
| 6 | Cocking-rod 1 50 | 27 Sear 1 5 | | T annound | •) © | - | align and a subscription of the subscription | - Ph |
| 7 | Coupler 1 40 | 28 Safety Push-rod | | 10 1 | 1 10 | | • | 65 |
| 8 | Cylinder Joint Check 2 10 | 29 Trigger-plate 2 (| | • | | | | |
| 9 | Escutcheon 50 | 30 Trigger, Old Style 1 0 | | | | | | |
| 10 | Extractor, Old Style 1 50 | 31 Trigger, New Style 7 | | 21- | | | | |
| 11 | Extractor, New Style 1 50 | 32 Trip 2 | | 15 20 | | | | 88 8 M |
| 12 | Firing-pin 35 | 33 Hammer, Right Hand 1 2 | | | EXA VARIA | | | 27 |
| 13 | Fore-end, Latest Model6 00 up | 34 Hammer, Left Hand 1 2 | | | 942915 | | | |
| 14 | Fore-end, Old Style6 00 up | Any screw in gun 2 | 20 | | | 14 | Carear I | |
| 15 | Fore-end Spring 75 | Smith Gun Parts Not Illustrated | | | 28 | | 28 | 1 |
| 16 | Guard 1 80 | Cocking Plate and Screw 3 | 35 | (III | | | | 2 |
| 17 | Lever 1 75 | | 20 | a a | | 25 | Sec. Station | , |
| 18 | Lifter 75 | Extractor Cam 5 | 50 | | 22 | | | I d |
| 19 | Mainspring 1 00 | Selective Button for One | | M 31 | | And | A | 23 |
| 20 | Safety-button, Old Style 90 | Trigger 7 | 15 | 124 | 30 Saladination | 29 | 33 24 | |
| 21 | Safety-button, New Style 90 | All prices are for plain parts only | | | | | | |

Be sure to order parts by number and if possible send broken piece. State whether for right or left hand. The above prices are for parts only and do not include the cost of fitting. All shipments to us should be plainly marked with your name and address. Always give the serial number of your gun.

SMITH HAMMER GUN PARTS

All prices net. Add postage. When ordering give serial number of gun.

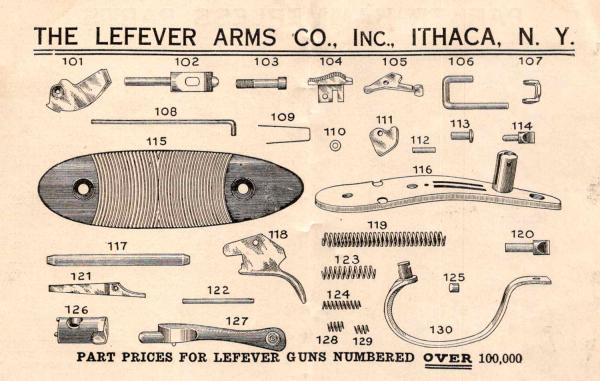
| PART PRICE | PART PRICE | |
|---|--------------------------------|-------------|
| 1 Bolt\$2 50 | 17 Hammer, Old Style\$1 25 | |
| 2 Bolt-spring 1 00 | 18 Lever 1 75 | |
| 3 Bridle, Old Style 50 | 19 Mainspring, New Style 1 00 | |
| 4 Bridle, New Style 50 | 20 Mainspring, Old Style 1 50 | |
| 4' Latest Model Bridle 50 | 21 Sear, Old Style 1 25 | |
| 5 Butt-plate 1 00 | 22 Sear, New Style 1 25 | |
| 6 Coupler 1 40 | 23 Sear-spring, Old Style 1 00 | |
| 7 Cylinder Joint Check 2 10 | 24 Stirrup 75 | |
| 8 Extractor, Old Style 1 50 | 25 Trigger, New Style 1 00 | |
| 9 Extractor, New Style 1 50 | 26 Trigger, Old Style 1 00 | 8 17 |
| 10 Firing-pin 25 | 27 Trigger-plate 2 50 | |
| 11 Fore-end Spring 60 | 28 Trigger-spring 25 | |
| 12 Fore-end, Old Style 5 00 | 29 Trip 35 | |
| 14 Guard 1 80 | 30 Tumbler, Old Style 1 25 | |
| 15 Hammer, Latest Model 1 25 | 31 Tumbler, New Style 1 25 | 7 7 3 23 30 |
| 16 Hammer, Model 1898 1 25 | Any Screw in Gun 20 | 19 25 26 |
| 10 Automot, 2000 100 000 000 000 | | |
| | | 224 |
| and the second se | | |
| | | |

Be sure to order parts by number and if possible send broken piece. Always say whether for right or left hand. The above prices are for parts only and do not include the cost of fitting. All shipments to us should be plainly marked with your name and address. Always give the serial number of your gun.

REMINGTON REPEATING SHOTGUN MONIENT DARTS

| COMPO | NENT PARTS |
|--|--|
| PART PRICE PART PRICE U 1 Action Bar, complete U 30 Extractor Spring \$0 25 U 35 with fore-end tube U 31 Firing Pin \$0 25 U 36 bushing and rivets U 32 Firing Pin Bushing 15 U 2 Action Bar Lock 75 U 33 Firing Pin Bushing Pin 15 U 2 Action Bar Lock 75 U 34 Fore-end, Grade 10A. 1 25 U 2½/Action Bar Lock, U 34B Fore-end, Grade 10B. 8 00 complete | PART PRICE PART PRICE U 66 Trigger Spring \$\$\\$0\$ 15 U 72 Magazines Lever Detent U 68 Tang Screw Check Retaining Pin \$\$\\$0\$ 15 Screw 15 U 73 Magazine Lug Rivet 15 U 69 Action Bar Lock Shoe 50 U 74 Guard Screw 15 U 71 Breech Block Detent Pin 15 U 75 Front Sight 15 U 76 Fore-end Rivet 15 U 76 Fore-end Rivet 15 |
| U 3 Action Bar Lock But- ton compete U 38A Guard, Grade 10A, B 50 and C and C 50 U 5 Action Bar Lock Pin 15 U 39 Main Spring 15 U 6 Action Bar Lock Spring 15 U 40 Magazine Lever Pin 16 U 7 Action Bar Stud 15 U 41 Magazine Lever Pin 15 U 8 Action Bar Rivet 15 U 42 Magazine Lever Pin 15 U 10 Barrel Adjusting Bush U 43 Barrel Lug 250 ing 1 00 U 44 Magazine Lever Detent. 250 U 13 Barrel Adjusting Screw 15 U 45 Barrel Lug Screw 15 U 12 Barrel Adjusting Screw 15 U 45 Barrel Lug Screw 15 | |
| 10A, B and C 2 50 U 47 (Magazine Tube, com- U 13 Barrel Yoke Stop Screw 15 U 48 plete with bushing, 11 Breech Block | |
| U 17A Butt Stock, Grade 10A 7 50 U 54 Safety Slide Bll 15 U 18 Butt Stock Bolt | |
| plete, with main U 59 Sear 100 spring, firing pi and U 60 Sear Pin 15 bushing | |

Be sure to order parts by number and if possible send broken piece. Always say whether for right or left hand.



NITRO SPECIAL

| Each | Each | Each |
|-------------------------------|----------------------------------|--|
| 101 Hammer\$1 25 | 112 Trigger Pin\$0 35 | 123 Forend Spring\$0 65 |
| 102 Forend Fastener Bolt 1 25 | 113 Bolt Spring Cap 35 | 124 Trip Spring 65 |
| 103 Forend Fastener Screw 35 | 114 Main Spring Cap 35 | 125 Safety Lever Catch 35 |
| 104 Safety Button 95 | 115 Butt Plate 1 60 | 126 Top Lever Post 1 25 |
| 105 Safety Lever 65 | 116 Trigger Plate 2 50 | 127 Top Lever 2 50 |
| 106 Trip 35 | 117 Cocking Rod 65 | 128 Trigger Spring 35 |
| 107 Trigger Bridge 65 | 118 Trigger (front or rear) 1 25 | 129 Safety Spring 35 |
| 108 Safety Rod 35 | 119 Main Spring 65 | 130 Trigger Guard 1 85 |
| 109 Trigger Spring 35 | 120 Safety Post 90 | |
| 110 Trigger Washer 35 | 121 Sear (right or left) 65 | Extra barrels cost 1/2 the price of the gun. En- |
| 111 Cocking Cam 65 | 122 Sear or Hammer Pin 35 | tire gun needed at plant for about 2 to 3 weeks. |

NOTE-Order parts by number and give number of gun. Send old part if possible.

PART PRICES FOR DISCONTINUED MODELS OF LEFEVER GUNS NUMBERED UNDER 100,000

Add Postage


Add Postage

An extra charge will be made for any parts which have to be made by hand.

| | Each | | Each | 101 | Each |
|----|----------------------------|----|--|---------------------------|--|
| 1 | Extractor (Rough)\$2 50 | 12 | Mainspring\$1 25 | 23 | Trigger-Pull adjusting screw\$0 65 |
| 2 | Trip and Spring 1 25 | 13 | Lug-Pin 65 | 24 | Ejector Kicker (right or left) 1 25 |
| 3 | Bolt 1 25 | 14 | Cocking-Hook 2 50 | 25 | Butt-Plate 1 85 |
| 4 | Top-Lever Spring 90 | 15 | Hammer-Pin 65 | 26 | Ejector Frame-Lever (right or left) 2 50 |
| 5 | Cam 1 85 | 16 | Firing-Pin 65 | 27 | Hammer, ejector (right or left) 1 85 |
| 6 | Top-Lever (Plain) 3 75 | 17 | Hammer, non-ejector (right or left) 1 85 | 28 | Trigger-Plate 3 75 |
| 7 | Safety Adjustment-Screw 35 | 18 | Sear-Spring 65 | 29 | Guard (plain) 3 15 |
| 8 | Safety-Bar 1 85 | 19 | Sear (right or left) 1 85 | Contraction of the second | end, complete 8 50 |
| 9 | Safety Slide 1 25 | 20 | Trigger Spring 65 | For | end, wood 5 00 |
| 10 | Indicator Pin 65 | 21 | Trigger (right or left) 1 85 | For | end, iron 5 00 |
| 11 | Indicator Springs 65 | 22 | Compensating Screw 90 | | |
| | | | | | |

NOTE-Order parts by number and give number of gun. Always state whether right or left hand. Send old part, if possible.

PARKER HAMMERLESS PARTS



| 1 | Right-hand Hammer\$2 | - |
|----------|---|---|
| 2 | Left-hand Hammer 2 | - |
| 3 | Hammer Stirrup | 1 |
| 4 | Mainspring | (|
| 5 | Mainspring Plunger | 1 |
| 6 | Sear 1 | |
| 7 | Sear Spring | - |
| 8 | Righ -hand Trigger | 1 |
| 9 | Left-hand Trigger | - |
| 10 | Trigger Spring | |
| 11 | Top Lever 1 | |
| 12 | Extractor 1 | |
| 13 | Cocking. Slide 1 | |
| 14 | Bolt Lever, with roll 1 | - |
| 15 | Square Top Bolt 1 | |
| 16 | Round Top Bolt | 1 |
| 17 | Roll | - |
| 18 19 | Roll Pin 1 Top Lever Spring 1 | |
| 20 | Trip Spring and Pin | - |
| 20 21 | Unhooking Slide | - |
| 22 | Cocking Crank | |
| 23 | Cocking Hook | |
| 24 | Cocking Hook Pin and Spring | 1 |
| 25 | | 1 |
| | | 1 |
| 26 | Safety Pin | - |
| 27 | Unhooking Pin and Spring | |
| 28 | Safety Lever and Jacket 1 | |
| 29 | Safety Slide | 1 |
| 30 | Safe y Slide Spring 1 | - |
| 31 | Sear Pin | |
| 32 | Bushing for Tang Screw | |
| 33 | Fore-end Lock, complete | |
| 34 | Fore-end Lever | |
| | Fore-end Tumbler | |
| 35 | | |
| 36 | Fore-end Lever Spring | |
| 37 | Guard Bow 1 | |
| 38 | Trigger Plate 4 | |
| 39 | Fore-end lron 2 | |
| | | |

ITHACA GUN PARTS

| Butt plate | 1 |
|--|----|
| Bolt Spring | |
| Cocking Lever (old model) 1 00 | 1 |
| Cocking Hook | 1 |
| Extractors, plain 1 50 | |
| Extra Barrels, one-half price of gun, net. (Must have entire gun to fit barrels). | |
| Ejector extractors. (Must have entire gun if we fit extractors) 2 50 | |
| Firing pin | |
| Fore-end Spring | |
| Fore-end complete, Field or No. 1 | |
| No. 2 | |
| No. 3 | 1 |
| No. 4 | |
| No. 5 | |
| | 1 |
| No. 6 | |
| No. 7 | |
| Sousa Grade. (Add 50 per cent if gun is an Ejector) | |
| Entire gun must be sent to us to be sure fore-end will fit, but if serial | 1. |
| number, gauge and grade are given we can usually send a fore-end which will | |
| fit well enough to work, except that an Ejector fore-end cannot be fitted with- | |
| out having entire gun at factory. | |
| Fore-end, wood\$3 50 to 20 00 | |
| Fore-end, iron 3 50 to 20 00 | 1 |
| Guard, plain\$1 50 | |
| Hammer 1 00 | |
| Lyman front ivory sight | |
| Lyman rear ivory sight 75 | |
| Main spring | |
| Overhauling locks (send entire gun) 4 00 | |
| Overhauling Ejectors (send entire gun) 4 00 | |
| Rebrowning Barrels 4 00 | |
| Reboring one Barrel 2 50 | 1 |
| A CARACTER AND A | |

| Reporting two Barrels\$5 00 |
|--|
| Refinishing and Rechecking Stock on No. 2 or cheaper grades 4 0 |
| Refinishing Stocks and Rechecking on higher grades 6 5- |
| Refinishing Fore-end on No. 1 or cheaper grades 2 0 |
| Refinishing Fore-end on higher grades |
| Repolishing one Barrel |
| Papeliabing two Darrels |
| Repolishing two Barrels |
| Removing dents \$2.50 per Barrel; if necessary to rebrown, extra 4 0 |
| Reharden Frame |
| Reblue Guard, Triggers, Fore-end Iron and Top Lever 3 5 |
| Safety Button |
| Safety, complete |
| Silver's pattern soft rubber recoil pad fitted to gun 5 6 |
| Stock, fitted and finished, No. 1 or cheaper grades10 0 |
| No. 2 |
| No. 3 |
| No. 4 |
| No. 5 |
| No. 6 |
| No. 7 |
| Sousa Grade (To restock gun, must have entire gun at factory) |
| Stock, turned and milled, one-half price of finished stock. |
| Screw |
| Serew |
| |
| Sear Spring |
| Tumbler |
| Trigger Plate, plain |
| Trip Spring |
| 75c to 2 5 |
| Top Lever, plain |
| Top Lever Post |
| Under Bolt |

Write name and address plainly on outside of package. Write full instructions at time of shipping. DO NOT SEND US YOUR GUN CASE. Give serial number of gun as stamped on barrels, frame and fore-end and state if hammer or hammerless, when ordering parts or writing about gun.

BLACK WALNUT STAINED GUN CKS



RESTOCKING MADE EASY

Made from Selected Imported and Fine Grain Domestic Walnut. Turnee from a pattern designed to re-stock any American, English, or Belgian double breech-loading gun, with dimensions that permit making any drop or length of stock that may be required. Turned very close to finish.


| | | Each, Ne | |
|----|--|----------|---|
| 1. | Good quality English walnut | \$2 5 | 1 |
| 4. | Fine quality English walnut | 5 0 | 1 |
| 4. | Fine selected pattern English walnut Good quality domestic walnut | 7 5 | 1 |
| э. | Fine quality domestic walnut | 9 0 | 1 |
| 6. | Finest selected curled domestic walnut | 6 0 | i |

BOURNE & BOND-640 S. FOURTH STREET-LOUISVILLE, KENTUCKY

REMINGTON-AUTOLOADING SHOTGUN—COMPONENT PARTS

| P | art | Price | 1 |
|-----|-----------------|---|------|
| V | 1 | Action Spring Tube \$0 25 | 1 |
| v | 2 | Action-Spring 25 | |
| v | | Action-Spring Follower 15 | 1 |
| v | 4 | Action-Spring Plug 15 | 1. |
| v | | Barrel Extension 5 00 | |
| v | | Breech Bolt 5 00 | 1.5 |
| v | | | |
| 7.1 | - | Butt-Stock No. 11A 7 50 | |
| v | 9 | Butt-Stock Nos. 11B | |
| | | and 11C25 00 | |
| | 13 | Butt-Plate 1 25 | |
| V | 14 | Butt-Plate Screws (2), | |
| | | each 15 | , |
| | 15 | Carrier 2 50 | |
| | 16 | Carrier-Spring 25 | |
| | 17 | Carrier-Screws (2), each 15 | |
| | 18 | Carrier-Dog 50 | |
| | 19 | Carrier-Dog Spring 15 | |
| | $\frac{20}{21}$ | Carrier-Dog Follower 15 Carrier-Dog Pin 15 | |
| | 22 | | |
| | 23 | | |
| | 24 | Carrier-Latch Spring 15 Carrier-Latch Button 15 | |
| v | 25 | Carrier-Latch Screw 15 | |
| v | 26 | Cartridge-Stop 75 | |
| v | 27 | Cartridge-Stop Spring., 15 | - |
| v | 28 | Cartridge-Stop Spring 15 Cartridge-Stop Screw 15 | |
| | 29 | Extractor 25 | 9 |
| | 30 | Extractor-Spring 25 | 12.5 |
| V | 31 | Extractor-Pin 10 | 1 |
| V | 32 | Firing-Pin | |
| V | 33 | Firing-Pin Ston Pin 15 | 1 |
| V | 34 | Friction-Piece, bronze 25 | 1 |
| V | 35 | Friction-Spring 25 | 1 |
| V | 36 | Friction-Ring 15 | |
| V | 37 | Front Sight, complete 1 25 | |

| Part | . Pr | ice |
|------|---|----------|
| V 39 | Fore-end complete No. | |
| | 11A\$2 | 50 |
| V 40 | Fore-end, complete, Nos. | - |
| | 11B and 11C10 | 00 |
| V 45 | Hammer 1 | 00 |
| V 46 | Hammer-Pin | 15 |
| V 48 | Locking Screws, each | 15 |
| V 49 | Locking-Block 1 Locking-Block Latch | 60 |
| V 50 | Locking-Block Latch | 50 |
| V 51 | Locking-Block Latch- | |
| | Spring | 15 |
| V 52 | Locking-Block Latch- | |
| | Pin | 15 |
| V 53 | Link 1 | 00 |
| V 54 | Link-Pin | 15 |
| V 55 | Magazine 1 | 90 |
| V 56 | Magazine-Spring | 25 |
| V 57 | Magazine-Spring Re- | |
| | tainer | 15 |
| V 58 | Magazine-Follower | 25 |
| V 59 | Magazine-Cap, Nos. 11A, | - |
| | B and C Magazine-Cap, No. 11D 2 | 50 |
| V 60 | Magazine-Cap, No. 11D 2 | 50 |
| V 63 | Magazine-Cap Stop | 0- |
| | complete | 25 |
| V 64 | Mainspring | 65 |
| V 65 | Mainspring-Screw | 15 |
| V 66 | Opera ing-slide, Nos. | - |
| | Opera ing-slide, Nos. 11A, B and C 1 Receiver Nos. 11A, B | 50 |
| V 70 | Receiver Nos. 11A, B | 0.0 |
| | and C | 00 |
| V 74 | Recoil-Spring | 75 |
| V 75 | Safety | 75 |
| V 76 | Safety Sear | 50 |
| V 77 | Safety-sear Follower | 15 15 |
| V 78 | Safety-sear Spring | 15 |
| | | |




15

Double-Barrel Hammerless Shotgun, No. 335-Stevens


8

22 20

32



Double-Barrel Hammer Shotgun, No. 235-Stevens




| Dent | Part Price |
|---|---|
| Part Price | 31 Joint Pin Screw\$0 15 |
| I Barrels, per pair | 32 Mainspring |
| 1 Barrels, per pair\$18 21 1a Butt Stock with Plate 12 50 3 Butt Plate 63 | 33 Mainspring Plunger 32 |
| J Butt Plate Sanar | 34 Stock Bolt 63 |
| 4 Butt Plate Screw 15 5 Cocking Lever 56 | 35 Stock Bolt Washer 15 |
| | 36 Sear, Right 63 |
| 6 Extractor Lever 58 | 36 Sear, Right 63 37 Sear, Left 63 |
| 7 Extractor i 25 | 38 Sear Spring 25 |
| 8 Extractor Screw 15 | 38 Sear Spring 25 39 Sear Spring Screw 15 |
| 9 Extractor Lever Pin 15 | 40 Sear Screw 15 |
| 10 Frame 13 13 | |
| 10a Frame and Action, com- | |
| plete | |
| 11 Fore-end, Wood 2 25 | 43 Safety Spring Screw 10 |
| 11a Fore-end, complete 5 63 | 44 Safety Lever 44 45 Safety Lever Pin 15 |
| 12 Fore-end, Iron 3 44 | 45 Safety Lever Pin 15 |
| 13 Fore-end Spring 44 | 46 Safety Operating Lever 63 |
| 14 Fore-end Spring Spring 25 | 47 Safety Button 63 |
| 15 Fore-end Spring Spring | 48 Top Snap 1 88 |
| | 49 Top Snap Plunger 15 |
| Screw 15 16 Fore-end Spring Pin 15 | 50 Top Snap Plunger Spring 15 |
| 17Fore-end Screw, Long1518Fore-end Screw, Short15 | 51 Top Snap Nut 25 |
| 18 Fore-end Screw, Short 15 | 52 Top Snap Nut Lock 20 |
| 19 Firing Pin 32 | 53 Top Snap Nut Lock Screw 15 |
| 20 Firing Pin Screw 15 | 54 Top Snap Tip 32 |
| 21 Front Sight 15 | 55 Top Snap Trip Spring 15 |
| 22 Guard 1 44 | 56 Trigger, Right 75 |
| 23 Guard Screw, Long 15 | 56 Trigger, Right 75 57 Trigger, Left 75 |
| 94 Guard Screw Short 15 | 58 Trigger Spring 20 |
| 25 Hammer, Right 1 00 | |
| 26 Hammer, Left 1 00 | |
| 25 Hammer, Right 100 26 Hammer, Left 100 27 Hammer, Bod 32 28 Hammer Rod Pin 15 | 60 Trigger Plate 2 50 |
| 28 Hammer Rod Pin 15 | 61 Trigger Plate Screw 15 |
| 29 Hammer Screw 20 | 62 Tang Screw Top 15 |
| | |
| | |
| 30 Joint Pin 32 | 63 Top Snap Stop Block 38 |
| | |
| Part Price | Part Price |
| Part Price 1 Barrels, per pair\$14 38 | Part Price |
| Part Price 1 Barrels, per pair \$14 38 2 Butt Stock 10 €3 | Part Price 30 Mainspring Plunger Seat \$0 25 31 Mainspring Plunger Head, |
| Part Price 1 Barrels, per pair \$14 38 2 Butt Stock 10 €3 | Part Price 30 Mainspring Plunger Seat \$0 25 31 Mainspring Plunger Head, |
| Part Price 1 Barrels, per pair \$14 38 2 Butt Stock 10 63 3 Butt Plate 63 4 4 Butt Plate Screw 15 | Part Price 30 Mainspring Plunger Seat \$0 25 31 Mainspring Plunger Head, Right |
| Part Price 1 Barrels, per pair \$14 38 2 Butt Stock 10 63 3 Butt Plae 63 63 4 Butt Plate Screw 15 5 Extractor 10 65 | Part Price 30 Mainspring Plunger Seat \$0 25 31 Mainspring Plunger Head, Right |
| Part Price 1 Barrels, per pair \$14 38 2 Butt Stock 10 63 3 Butt Place 63 4 4 Butt Plate Storew 15 5 Extractor 1 05 6 Extractor 10 88 | Part Price 30 Mainspring Plunger Seat \$0 25 31 Mainspring Plunger Head, Right |
| Part Price 1 Barrels, per pair \$14 38 2 Butt Stock 10 63 3 Butt Plate 63 4 Butt Plate Screw 15 5 Extractor 10 63 6 Extractor 15 6 Extractor Lever 38 7 Extractor Lever Pin 15 | Part Price 30 Mainspring Plunger Seat \$0 25 31 Mainspring Plunger Head, Right |
| Part Price 1 Barrels, per pair \$14 38 2 Butt Stock 10 63 3 Butt Plae 63 63 4 Butt Plate Screw 15 5 5 Extractor 1 05 6 Extractor Lever 38 7 7 Extractor Lever Pin 15 8 Extractor Screw 15 | Part Price 30 Mainspring Plunger Seat \$0 25 31 Mainspring Plunger Head, Right |
| Part Price 1 Barrels, per pair \$14 38 2 Butt Stock 10 63 3 Butt Plate 63 4 4 Butt Plate 5 5 5 Extractor 10 65 6 Extractor 10 65 6 Extractor Lever 38 7 7 Extractor Lever Pin 15 8 Extractor Screw 15 9 Fore-end, Wood 2 20 | Part Price 30 Mainspring Plunger Seat \$0 25 31 Mainspring Plunger Head, Right |
| Part Price 1 Barrels, per pair \$14 38 2 Butt Stock 10 63 3 Butt Plate 63 63 4 Butt Plate Screw 15 5 5 Extractor 10 63 7 Extractor 15 1 6 Extractor Lever 1 05 6 Extractor Lever Pin 15 15 7 Extractor Screw 15 15 9 Fore-end, Wood 2 20 9a Fore-end, complete 4 38 | Part Price 30 Mainspring Plunger Seat \$0 25 31 Mainspring Plunger Head, Right |
| Part Price 1 Barrels, per pair \$14 38 2 Butt Stock 10 63 3 Butt Plae 63 4 Butt Plate Screw 15 5 Extractor 10 65 6 Extractor 10 5 7 Extractor Lever 38 7 Extractor Lever 38 7 Extractor Screw 15 9 Fore-end, Complete 4 38 10 Fore-end, complete 4 38 10 Fore-end, complete 4 38 | Part Price 30 Mainspring Plunger Seat \$0 25 31 Mainspring Plunger Head, Right |
| Part Price 1 Barrels, per pair \$14 38 2 Butt Stock 10 63 3 Butt Plate 63 4 Butt Plate Screw 15 5 Extractor 10 63 6 Extractor Lever 38 7 Extractor Lever 38 7 Extractor Screw 15 8 Extractor Screw 15 9 Fore-end, Wood 2 20 9a Fore-end Screw, Long 15 10 Fore-end Screw, Mong 15 11 Fore-end Screw, Short 15 | Part Price 30 Mainspring Plunger Seat \$0 25 31 Mainspring Plunger Head, Right |
| Part Price 1 Barrels, per pair \$14 38 2 Butt Stock 10 63 3 Butt Plate 63 4 Butt Plate Screw 15 5 Extractor 10 63 6 Extractor Lever 38 7 Extractor Lever 38 7 Extractor Screw 15 8 Extractor Screw 15 9 Fore-end, Wood 2 20 9a Fore-end Screw, Long 15 10 Fore-end Screw, Mong 15 11 Fore-end Screw, Short 15 | Part Price 30 Mainspring Plunger Seat \$0 25 31 Mainspring Plunger Head, Right 28 32 Mainspring Plunger Head, 28 33 Sear, Left 38 38 Sear, Right 50 34 Sear, Right 50 35 Sear Spring 20 36 Sear Spring 20 36 Sear Spring 20 36 Sear Spring 15 37 Sear Spring Screw 15 38 Sear Stop 15 39 Stock Bolt 63 40 Stock Bolt 63 40 Stock Bolt 15 |
| Part Price 1 Barrels, per pair \$14 38 2 Butt Stock 10 63 3 Butt Plate 63 4 Butt Plate 5 5 Extractor 10 5 6 Extractor Lever 38 7 Extractor Lever 38 7 Extractor Screw 15 9 Fore-end, Wood 2 20 9a Fore-end, complete 4 38 10 Fore-end, Screw, Long 15 11 Fore-end Screw, Short 15 12 Fore-end, Iron 2 50 13 Fore-end, Bring 44 | Part Price 30 Mainspring Plunger Seat \$0 25 31 Mainspring Plunger Head, Right |
| Part Price 1 Barrels, per pair \$14 38 2 Butt Stock 10 63 3 Butt Plate 63 4 Butt Plate Screw 15 5 Extractor 10 63 7 Extractor Lever 38 7 Extractor Lever Pin 15 8 Extractor Screw 15 9 Fore-end, Wood 2 20 9a Fore-end Screw, Long 15 10 Fore-end Screw, Short 15 11 Fore-end Spring 15 12 Fore-end Spring 40 13 Fore-end Spring 41 41 Fore-end Spring 45 | Part Price 30 Mainspring Plunger Seat \$0 25 31 Mainspring Plunger Head, Right 28 32 Mainspring Plunger Head, 28 32 Mainspring Plunger Head, Left 38 33 Sear, Left 50 35 Sear, Right 50 34 Sear, Right 50 36 Sear Spring 20 36 Sear Spring 20 36 Sear Spring 15 37 Sear Screw 15 38 Sear Spring 15 38 Sear Stock Bolt 63 40 Stock Bolt 63 40 Stock Bolt Washer 15 54 1 70 Snap Plunger 15 41 Top Snap Plunger 15 56 |
| Part Price 1 Barrels, per pair \$14 38 2 Butt Stock 10 63 3 Butt Place 63 4 Butt Plate Screw 15 5 Extractor 10 63 6 Extractor Lever 38 7 Extractor Lever 38 7 Extractor Lever 48 8 Extractor Screw 15 9 Fore-end, complete 4 38 10 Fore-end Screw, Long 15 11 Fore-end Screw, Short 15 12 Fore-end Spring 2 60 13 Fore-end Spring 44 14 Fore-end Spring Spring 15 15 Fore-end Spring Spring 15 | Part Price 30 Mainspring Plunger Seat \$0 25 31 Mainspring Plunger Head, Right 28 32 Mainspring Plunger Head, Left 38 33 Sear, Left 50 34 Sear, Right 50 35 Sear Spring 20 36 Sear Spring Screw 15 37 Sear Stop 15 38 Sear Stop 15 39 Stock Bolt 63 40 Stock Bolt 15 41 Top Snap Plunger 15 42 Top Snap Plunger 15 |
| Part Price 1 Barrels, per pair \$14 38 2 Butt Stock 10 63 3 Butt Place 63 4 Butt Plate Screw 15 5 Extractor 10 63 6 Extractor Lever 38 7 Extractor Lever 38 7 Extractor Lever 48 8 Extractor Screw 15 9 Fore-end, complete 4 38 10 Fore-end Screw, Long 15 11 Fore-end Screw, Short 15 12 Fore-end Spring 2 60 13 Fore-end Spring 44 14 Fore-end Spring Spring 15 15 Fore-end Spring Spring 15 | Part Price 30 Mainspring Plunger Seat \$0 25 31 Mainspring Plunger Head, Right 28 32 Mainspring Plunger Head, Left 38 33 Sear, Left 50 34 Sear, Right 50 35 Sear Spring 20 36 Sear Spring Screw 15 37 Sear Stop 15 38 Sear Stop 15 39 Stock Bolt 63 40 Stock Bolt 15 41 Top Snap Plunger 15 42 Top Snap Plunger 15 |
| Part Price 1 Barrels, per pair \$14 38 2 Butt Stock 10 63 3 Butt Plate 63 4 Butt Plate 63 4 Butt Plate 63 5 Extractor 15 5 Extractor Lever 38 7 Extractor Lever Pin 15 8 Extractor Screw 15 9 Fore-end, Wood 2 20 9a Fore-end Screw, Long 15 11 Fore-end Screw, Mont 15 12 Fore-end Spring 15 12 Fore-end Spring 44 14 Fore-end Spring Spring 15 15 Fore-end Spring Spring 15 16 Fore-end Spring Spring 15 | Part Price 30 Mainspring Plunger Seat \$0 25 31 Mainspring Plunger Head, Right 28 32 Mainspring Plunger Head, Left 38 33 Sear, Left 50 34 Sear, Right 50 35 Sear Spring 20 36 Sear Spring Screw 15 37 Sear Stop 15 38 Sear Stop 15 39 Stock Bolt 63 40 Stock Bolt 15 41 Top Snap Plunger 15 42 Top Snap Plunger 15 |
| Part Price 1 Barrels, per pair \$14 38 2 Butt Stock 10 63 3 Butt Place 63 4 Butt Plate Screw 15 5 Extractor 10 63 4 Butt Plate Screw 15 5 Extractor Lever 38 7 Extractor Lever 38 7 Extractor Screw 15 9 Fore-end, complete 4 38 10 Fore-end, complete 4 38 10 Fore-end Screw, Long 15 11 Fore-end Screw, Short 15 12 Fore-end Spring 44 4 Fore-end Spring Spring 15 15 Fore-end Spring Spring 15 16 Fore-end Spring Spring 15 16 Fore-end Spring Spring 15 16 Fore-end Spring Spring 15 | Part Price 30 Mainspring Plunger Seat \$0 25 31 Mainspring Plunger Head, Right 28 32 Mainspring Plunger Head, Left 38 33 Sear, Left 50 34 Sear, Right 50 35 Sear Spring 20 36 Sear Spring Screw 15 37 Sear Stop 15 38 Sear Stop 15 39 Stock Bolt 63 40 Stock Bolt 15 41 Top Snap Plunger 15 42 Top Snap Plunger 15 |
| Part Price 1 Barrels, per pair \$14 38 2 Butt Stock 10 63 3 Butt Plate 63 4 Butt Plate 63 4 Butt Plate 63 5 Extractor 15 5 Extractor Lever 38 7 Extractor Lever Pin 15 8 Extractor Screw 15 9 Fore-end, Wood 2 20 9a Fore-end, Screw, Long 15 11 Fore-end Screw, Moot 2 20 9a Fore-end, Iron 2 50 13 Fore-end Spring 2 50 13 Fore-end Spring 44 14 Fore-end Spring Spring 15 15 Fore-end Spring Spring 15 16 Fore-end Spring Spring 15 16 Fore-end Spring Spring 15 17 Firing Pin 32 | Part Price 30 Mainspring Plunger Seat \$0 25 31 Mainspring Plunger Head, Right 28 32 Mainspring Plunger Head, Left 38 33 Sear, Right 50 34 Sear, Right 50 35 Sear Spring 20 36 Sear Spring Screw 15 37 Sear Stop 15 38 Sear Stop 15 39 Stock Bolt 63 40 Stock Bolt 63 41 Top Snap Plunger 15 42 Top Snap Plunger Spring 15 43 Top Snap Nut 20 45 Top Snap Nut Lock 20 46 Top Snap Nut Lock Screw 15 47 Top Snap Stock Block 38 |
| Part Price 1 Barrels, per pair \$14 38 2 Butt Stock 10 63 3 Butt Plate 63 4 Butt Plate 63 4 Butt Plate 63 5 Extractor 15 5 Extractor Lever 38 7 Extractor Lever Pin 15 8 Extractor Screw 15 9 Fore-end, Wood 2 20 9a Fore-end, Screw, Long 15 11 Fore-end Screw, Moot 2 20 9a Fore-end, Iron 2 50 13 Fore-end Spring 2 50 13 Fore-end Spring 44 14 Fore-end Spring Spring 15 15 Fore-end Spring Spring 15 16 Fore-end Spring Spring 15 16 Fore-end Spring Spring 15 17 Firing Pin 32 | PartPrice30MainspringPlungerSeat \$02531MainspringPlungerHead,Right2832MainspringPlungerHead,2833Sear,Left |
| Part Price 1 Barrels, per pair \$14 38 2 Butt Stock 10 63 3 Butt Plate 63 4 Butt Plate 63 4 Butt Plate 63 4 Butt Plate 5 5 Extractor 10 f3 6 Extractor Lever 38 7 Extractor Lever 38 7 Extractor Lever 15 9 Fore-end, complete 4 38 10 Fore-end, fron 2 20 9a Fore-end, complete 4 38 10 Fore-end, fron 2 50 13 Fore-end Spring 44 14 Fore-end Spring Spring 15 15 Fore-end Spring Spring 15 16 Fore-end Spring Spring 15 17 </td <td>Part Price 30 Mainspring Plunger Seat \$0 25 31 Mainspring Plunger Head, Right 28 32 Mainspring Plunger Head, Left 38 33 Sear, Left 39 34 Sear, Right 50 35 Sear Spring 20 36 Sear Spring Screw 15 37 Sear Stop 15 38 Sear Stop 15 39 Stock Bolt 63 40 Stock Bolt 63 41 Top Snap Plunger 15 42 Top Snap Plunger 15 43 Top Snap Nut 20 45 Top Snap Nut Lock 20 45 Top Snap Nut Lock Screw 15 47 Top Snap Stock Block 38 48 Top Snap Trip 32</td> | Part Price 30 Mainspring Plunger Seat \$0 25 31 Mainspring Plunger Head, Right 28 32 Mainspring Plunger Head, Left 38 33 Sear, Left 39 34 Sear, Right 50 35 Sear Spring 20 36 Sear Spring Screw 15 37 Sear Stop 15 38 Sear Stop 15 39 Stock Bolt 63 40 Stock Bolt 63 41 Top Snap Plunger 15 42 Top Snap Plunger 15 43 Top Snap Nut 20 45 Top Snap Nut Lock 20 45 Top Snap Nut Lock Screw 15 47 Top Snap Stock Block 38 48 Top Snap Trip 32 |
| Part Price 1 Barrels, per pair \$14 38 2 Butt Stock 10 63 3 Butt Plae 63 4 Butt Plate Screw 15 5 Extractor Lever 10 65 6 Extractor Lever 38 7 Extractor Lever 38 8 Extractor Screw 15 9 Fore-end, Wood 2 20 9a Fore-end, Screw, Long 15 10 Fore-end Screw, Short 15 12 Fore-end Spring 44 14 Fore-end Spring Spring 44 14 Fore-end Spring Spring 15 15 Fore-end Spring Spring 15 16 Fore-end Spring Spring 15 16 Fore-end Spring Spring 15 17 Firing Pin 32 18 Firing Pin Screw 15 19 Fort Sight 15 20 Frame 10 | Part Price 30 Mainspring Plunger Seat \$0 25 31 Mainspring Plunger Head, Right 28 32 Mainspring Plunger Head, Left 38 33 Sear, Left 39 34 Sear, Right 50 35 Sear Spring 20 36 Sear Spring Screw 15 37 Sear Stop 15 38 Sear Stop 15 39 Stock Bolt 63 40 Stock Bolt 63 41 Top Snap Plunger 15 42 Top Snap Plunger 15 43 Top Snap Nut 20 45 Top Snap Nut Lock 20 45 Top Snap Nut Lock Screw 15 47 Top Snap Stock Block 38 48 Top Snap Trip 32 |
| Part Price 1 Barrels, per pair \$14 38 2 Butt Stock 10 63 3 Butt Place 63 4 Butt Plate Screw 15 5 Extractor 10 65 6 Extractor Lever 38 7 Extractor Lever 38 7 Extractor Lever 48 8 Extractor Screw 15 9 Fore-end, complete 4 38 10 Fore-end Screw, Short 15 11 Fore-end Spring 15 12 Fore-end Spring 44 4 Fore-end Spring Spring 15 15 Fore-end Spring Spring 15 16 Fore-end Spring Spring 15 16 Fore-end Spring Spring 15 17 Filing Pin 32 18 Filing Pin Screw 15 19 Front Sight 10 20a Frame and Action 18 | Part Price 30 Mainspring Plunger Seat \$0 25 31 Mainspring Plunger Head, Right 28 32 Mainspring Plunger Head, Left 38 33 Sear, Left 39 34 Sear, Right 50 35 Sear Spring 20 36 Sear Spring Screw 15 37 Sear Stop 15 38 Sear Stop 15 39 Stock Bolt 63 40 Stock Bolt 63 41 Top Snap Plunger 15 42 Top Snap Plunger 15 43 Top Snap Nut 20 45 Top Snap Nut Lock 20 45 Top Snap Nut Lock Screw 15 47 Top Snap Stock Block 38 48 Top Snap Trip 32 |
| Part Price 1 Barrels, per pair \$14 38 2 Butt Stock 10 63 3 Butt Plate 63 4 Butt Plate 5 5 Extractor Lever 16 6 Extractor Lever 38 7 Extractor Screw 15 9 Fore-end, Wood 2 9a Fore-end, Complete 4 38 10 Fore-end, Iron 2 13 Fore-end Spring 44 14 Fore-end Spring Spring 15 15 Fore-end Spring Spring 15 16 Fore-end Spring Spring 15 17 Filing Pin 32 18 Filing Pin Screw 15 19 Front Sight 15 19 Front Sight 15< | PartPrice30Mainspring Plunger Seat \$031Mainspring Plunger Head, Right2532Mainspring Plunger Head, Left3833Sear, Left3934Sear, Right5035Sear Spring2036Sear Spring Screw1537Sear Stop1538Sear Stop1539Stock Bolt6340Stock Bolt6341Top Snap Plunger1543Top Snap Nut2045Top Snap Nut2045Top Snap Nut Lock2046Top Snap Nut Lock Screw1550Trigger, Right5651Trigger, Right5652Trigger, Right5653Trigger, Left56 |
| Part Price 1 Barrels, per pair \$14 38 2 Butt Stock 10 63 3 Butt Plate 63 4 Butt Plate 5 5 Extractor Lever 16 6 Extractor Lever 38 7 Extractor Screw 15 9 Fore-end, Wood 2 9a Fore-end, Complete 4 38 10 Fore-end, Iron 2 13 Fore-end Spring 44 14 Fore-end Spring Spring 15 15 Fore-end Spring Spring 15 16 Fore-end Spring Spring 15 17 Filing Pin 32 18 Filing Pin Screw 15 19 Front Sight 15 19 Front Sight 15< | Part Price 30 Mainspring Plunger Seat \$0 25 31 Mainspring Plunger Head, Right 28 32 Mainspring Plunger Head, Left 38 33 Sear, Left 50 34 Sear, Right 50 35 Sear Spring 20 36 Sear Spring 20 37 Sear Spring 20 38 Sear Spring 15 39 Stock Bolt 63 40 Stock Bolt 63 40 Stock Bolt Washer 15 41 Top Snap Plunger Spring 15 42 Top Snap Nut Lock 20 45 Top Snap Nut Lock 20 45 Top Snap Nut Lock Screw 15 44 Top Snap Nut Lock Screw 15 45 Top Snap Nut Lock Screw 15 46 Top Snap Trip 32 47 Top Snap Trip 32 48 Top Snap Trip 32 |
| Part Price 1 Barrels, per pair \$14 38 2 Butt Stock 10 63 3 Butt Plae 63 4 Butt Plate Screw 15 5 Extractor Lever 10 65 6 Extractor Lever 38 7 Extractor Lever 38 8 Extractor Screw 15 9 Fore-end, Wood 2 20 9a Fore-end, Complete 4 38 10 Fore-end Screw, Long 15 11 Fore-end Spring 44 14 Fore-end Spring Spring 44 14 Fore-end Spring Spring 15 15 Fore-end Spring Spring 15 16 Fore-end Spring Spring 15 17 Firing Pin 32 18 Firing Pin Screw 15 19 Fort Sight 15 20 Frame 16 20 Frame 16 20 Fram | Part Price 30 Mainspring Plunger Seat \$0 25 31 Mainspring Plunger Head, Right 28 32 Mainspring Plunger Head, 28 32 Mainspring Plunger Sear, So 33 Sear, Left 50 34 Sear, Serew 15 36 Sear Screw 15 38 Sear Screw 15 38 Stock Bolt Washer 15 15 40 Stock Bolt Masher 15 41 Top Snap Plunger 15 42 Top Snap Nut 20 45 Top Snap Nut 20 46 Top Snap Nut Lock 20 <tr< td=""></tr<> |
| Part Price 1 Barrels, per pair \$14 38 2 Butt Stock 10 63 3 Butt Plae 63 4 Butt Plate Screw 15 5 Extractor Lever 10 65 6 Extractor Lever 38 7 Extractor Lever 38 8 Extractor Screw 15 9 Fore-end, Wood 2 20 9a Fore-end, Complete 4 38 10 Fore-end Screw, Long 15 11 Fore-end Spring 44 14 Fore-end Spring Spring 44 14 Fore-end Spring Spring 15 15 Fore-end Spring Spring 15 16 Fore-end Spring Spring 15 17 Firing Pin 32 18 Firing Pin Screw 15 19 Fort Sight 15 20 Frame 16 20 Frame 16 20 Fram | PartPrice30Mainspring Plunger Seat \$031Mainspring Plunger Head, Right2832Mainspring Plunger Head, Left3833Sear, Left5034Sear, Right5035Sear Spring2036Sear Spring2037Sear Spring1538Sear Stop1539Stock Bolt6340Stock Bolt6341Top Snap Plunger Spring1544Top Snap Nut Lock2045Top Snap Nut Lock2046Top Snap Nut Lock Screw1547Top Snap Trip3249Top Snap Trip Spring1550Trigger, Right5651Trigger Spring2553Trigger Spring Screw2554Trigger Plate25 |
| Part Price 1 Barrels, per pair \$14 38 2 Butt Stock 10 63 3 Butt Plae 63 4 Butt Plate Screw 15 5 Extractor Lever 10 65 6 Extractor Lever 38 7 Extractor Lever 38 8 Extractor Screw 15 9 Fore-end, Wood 2 20 9a Fore-end, Complete 4 38 10 Fore-end Screw, Long 15 11 Fore-end Spring 44 14 Fore-end Spring Spring 44 14 Fore-end Spring Spring 15 15 Fore-end Spring Spring 15 16 Fore-end Spring Spring 15 17 Firing Pin 32 18 Firing Pin Screw 15 19 Fort Sight 15 20 Frame 16 20 Frame 16 20 Fram | Part Price 30 Mainspring Plunger Seat \$0 25 31 Mainspring Plunger Head, Right 28 32 Mainspring Plunger Head, Left 38 33 Sear, Left 50 34 Sear, Right 50 35 Sear Spring 20 36 Sear Spring Screw 15 37 Sear Spring Screw 15 39 Stock Bolt 63 40 Stock Bolt 63 40 Stock Bolt 63 41 Top Snap 15 43 Top Snap Plunger 15 43 Top Snap Nut 20 45 Top Snap Trip 32 47 Top Snap Trip 32 48 Top Snap Trip 32 49 Top Snap Trip |
| Part Price 1 Barrels, per pair \$14 38 2 Butt Stock 10 63 3 Butt Plae 63 4 Butt Plate Screw 15 5 Extractor Lever 10 65 6 Extractor Lever 38 7 Extractor Lever 38 8 Extractor Screw 15 9 Fore-end, Wood 2 20 9a Fore-end, Complete 4 38 10 Fore-end Screw, Long 15 11 Fore-end Spring 44 14 Fore-end Spring Spring 44 14 Fore-end Spring Spring 15 15 Fore-end Spring Spring 15 16 Fore-end Spring Spring 15 17 Firing Pin 32 18 Firing Pin Screw 15 19 Fort Sight 15 20 Frame 16 20 Frame 16 20 Fram | Part Price 30 Mainspring Plunger Seat \$0 25 31 Mainspring Plunger Head, Right 28 32 Mainspring Plunger Head, Left 38 33 Sear, Left 50 34 Sear, Left 50 35 Sear Spring 20 36 Sear Stop 15 37 Sear Stop 15 38 Stock Bolt 63 40 Stock Bolt Washer 15 41 Top Snap Plunger 15 42 Top Snap Nut Lock 20 45 Top Snap Nut Lock 20 46 Top Snap Trip 32 49 Top Snap Trip Spring 32 49 Top Snap Tri |
| Part Price 1 Barrels, per pair \$14 38 2 Butt Stock 10 63 3 Butt Place 63 4 Butt Plate Screw 15 5 Extractor 10 63 4 Butt Plate Screw 15 5 Extractor Lever 38 7 Extractor Lever 38 7 Extractor Screw 15 9 Fore-end, complete 4 38 10 Fore-end Screw, Short 15 11 Fore-end Spring 15 12 Fore-end Spring 44 4 Fore-end Spring Spring 15 15 Fore-end Spring Spring 15 16 Fore-end Spring Spring 15 17 Firing Pin 32 18 Firing Pin 15 20 Frame and Action 18 78 21 Guard 10 63 20a Frame and Action 18 78 <tr t=""> 22</tr> | Part Price 30 Mainspring Plunger Seat \$0 25 31 Mainspring Plunger Head, Right 28 32 Mainspring Plunger Head, Left 38 33 Sear, Left 50 34 Sear, Left 50 35 Sear Spring 20 36 Sear Spring 50 37 Sear Screw 15 38 Sear Stop 15 39 Stock Bolt 63 40 Stock Bolt 63 41 Top Snap Plunger 15 42 Top Snap Nut 20 45 Top Snap Nut 20 45 Top Snap Nut 20 45 Top Snap Trip 32 49 Top Snap Trip Spring 32 49 Top Snap Trip Spring |
| | |
| Part Price 1 Barrels, per pair \$14 38 2 Butt Stock 10 63 3 Butt Place 63 4 Butt Plate Screw 15 5 Extractor 10 63 4 Butt Plate Screw 15 5 Extractor Lever 38 7 Extractor Lever 38 7 Extractor Lever 43 8 Fore-end, Complete 438 0 Fore-end, Complete 438 10 Fore-end Screw, Long 15 11 Fore-end Spring 44 4 Fore-end Spring Spring 44 14 Fore-end Spring Spring 15 15 Fore-end Spring Spring 15 16 Fore-end Spring Spring 15 17 Firing Pin 32 18 Firing Pin Screw 15 19 Font Sight 15 20 Frame and Action 18 21 | Part Price 30 Mainspring Plunger Seat \$0 25 31 Mainspring Plunger Head, Right 28 32 Mainspring Plunger Head, Left 38 33 Sear, Left 30 34 Sear, Right 50 35 Sear, Spring 20 36 Sear Spring Screw 15 37 Sear Spring Screw 15 39 Stock Bolt 63 40 Stock Bolt 63 40 Stock Bolt 63 41 Top Snap 155 42 Top Snap Plunger Spring 15 43 Top Snap Nut 20 45 Top Snap Trip 32 46 Top Snap Trip 32 49 Top Snap Trip 32 50 Trigger, Right 56 51 Trigger |
| Part Price 1 Barrels, per pair \$14 38 2 Butt Stock 10 63 3 Butt Plae 63 4 Butt Plate Screw 15 5 Extractor Lever 38 7 Extractor Lever 38 7 Extractor Lever 38 7 Extractor Lever 10 5 8 Extractor Screw 10 9 Fore-end, Complete 4 38 10 Fore-end, Screw, Short 15 11 Fore-end Spring 44 14 Fore-end Spring Spring 15 15 Fore-end Spring Spring 15 16 Fore-end Spring Spring 15 17 Fining Pin 32 18 Fiting Pin Screw 15 19 Front Sight 15 20 Frame and Action 18 21 Guard Screw, Short 15 22 Guard Screw, Short 15 21 </td <td>Part Price 30 Mainspring Plunger Seat \$0 25 31 Mainspring Plunger Head, Right 28 32 Mainspring Plunger Head, Left 38 33 Sear, Left 50 34 Sear, Left 50 35 Sear Spring 20 36 Sear Spring 50 37 Sear Screw 15 38 Sear Stop 15 39 Stock Bolt 63 40 Stock Bolt 63 41 Top Snap Plunger 15 42 Top Snap Nut 20 45 Top Snap Nut 20 45 Top Snap Nut 20 45 Top Snap Trip 32 49 Top Snap Trip Spring 32 49 Top Snap Trip Spring</td> | Part Price 30 Mainspring Plunger Seat \$0 25 31 Mainspring Plunger Head, Right 28 32 Mainspring Plunger Head, Left 38 33 Sear, Left 50 34 Sear, Left 50 35 Sear Spring 20 36 Sear Spring 50 37 Sear Screw 15 38 Sear Stop 15 39 Stock Bolt 63 40 Stock Bolt 63 41 Top Snap Plunger 15 42 Top Snap Nut 20 45 Top Snap Nut 20 45 Top Snap Nut 20 45 Top Snap Trip 32 49 Top Snap Trip Spring 32 49 Top Snap Trip Spring |

The minimum charge for any part order, including postage, is 25 cents. When ordering parts, give gauge of the gun for which part is required.

進

STEVENS REPEATING SHOT GUN PARTS




COMPONENT PARTS FOR NO. 520 AND 620, REPEATING SHOTGUNS

| | *1 Barrel only No. 520-620\$18 00 | 11 Extractor plunger right\$0 15 | 1 | Magazine spring\$0 45 Magazine follower 65 | 53 Safety spring plung- er No. 520\$0 15 | 72 Sliding breech stop screw\$0 15 |
|---|--|---|------|---|---|---|
| | * Barrel with maga- zine and operat- ing handle com- | 12 Extractor left 50 13 Extractor pin right 15 | | Magazine plug 75 | 54 Safety No. 620 65 55 Safety plunger No. | 73 Stock with butt plate No. 520 9 75 |
| | plete No. 52027 00 * Barrel with maga- | 14 Extractor pin left 15 15 Extractor spring | - 49 | Magazine plug screw 20 | 620 15 56 Safety plunger | 74 Stock with butt plate and pistol |
| | zine and operat- ing handle com- plete No. 62027 00 | left 15 16 Ejector 50 | | Magazine nut 1 60 Operating handle, | spring 15 57 Safety plunger | grip cap No. 620 10 50 75 Stock tang screw |
| | 2 Butt plate 65 | 17 Ejector screw 15 | 11.6 | wood only No. 520 3 15 | screw 15 | No. 520 25 |
| | 3 Butt plate screw (2) 15 | 18 Firing pin 75 19 Firing pin stop pin 15 | 41 | Operating handle, wood only | 58 Sear No. 620 30 59 Sear spring No. | 76 Stock tang screw No. 620 25 |
| | 4 Cartridge stop 0. S. | 20 Hammer complete No. 520 1 25 | 10 | No. 620 4 25 | 620 15 | 77 Trigger No. 520 1 00 |
| | 520 50 | 21 Hammer complete | 42 | Operating handle, complete, No. 520 8 75 | 60 Sight No. 520 15 | 78 Trigger No. 620 1 00 79 Trigger Pin No. |
| | 4b Cartridge stop 0. S. 620 50 | No. 620 1 25 22 Hammer pin 15 | 43 | Operating handle, complete, No. 620 9 90 | 61 Sight No. 620 15 *62 Slide No. 520 3 15 | 520 15 |
| | 5 Cartridge stop N. S. 520 50 | 23 Hammer spacing collar 15 | 44 | Operating handle, collar front 90 | *63 Slide No. 620 3 15 | 80 Trigger pin No. 620 15 |
| 1 | 5b Cartridge stop N. S. 620 50 | *24 Locking block 3 15 25 Lifter 2 50 | 45 | Operating handle, bar 4 75 | 64 Slide lock 1 85 65 Slide lock pin 15 | 81 Trigger spring No. 520 30 |
| ŧ | 5a Cartridge stop screw 15 | 26 Lifter pawl 45 | 46 | Operating handle, bar only 1 85 | 66 Slide lock spring 15 | 82 Trigger spring No. |
| | 6 Cartridge stop bush- ing 15 | 27 Lifter pawl spring and plunger 25 | 47 | Pistol grip cap No. 620 45 | 67 Slide lock release No. 520 45 | 620 30 *83 Trigger plate No. |
| | 7 Cartridge stop bush- ing screw 15 | 28 Lifter pawl pin 15 29 Lifter spring 45 | 48 | Pistol grip cap screw (2) 15 | 68 Slide lock release No. 620 45 | 520 3 75 *84 Trigger plate No. |
| | 8 Cartridge stop screw | 30 Lifter screw 25 31 Mainspring No. 520 55 | | Receiver No. 52019 00 | 69 Slide lock release spring 15 | 620 3 75 |
| | front 15 9 Extractor right 50 | 32 Mainspring No. 620 65 | | Receiver No. 62020 00 Safety No. 520 65 | *70 Sliding breech No. 520 5 00 | 85 Trigger plate screw 20 |
| 1 | 10 Extractor spring | 33 Mainspring screw 15 34 Magazine tube 1 85 | | Safety spring No. 520 15 | *71 Sliding breech No. | 86 Trigger plate pin., 15 |
| | right 15 | of magazino tube 1 00 j | | | 620 5 50 | |


When ordering parts give gauge and model of the gun for which part is required. A minimum selling price of 25c has been established on all small component part orders to cover the cost of handling. *These parts cannot be supplied on Mail Order. It will be necessary to return arm to us for fitting.

PARTS FOR KNICKERBOCKER HAMMERLESS AND AMERICAN HAMMER GUNS



When ordering parts give serial number stamped on gun and also gauge.

| | PARTS | FOR | KNI | CKERBOCKER | HAMM | ERLE | |
|-----|------------------------|--------|-----|------------------|------|------|--|
| No. | | Each | No. | |] | Each | |
| 23. | Bridle | \$0 40 | 31. | Locking Bolt | \$ | 0 60 | |
| 67. | Bridle Screw | 15 | 32. | Lever | | 80 | |
| 24. | Cocking Rod | 45 | 33. | Lever Stud | | 50 | |
| 45. | Cocking Rod Screw | 15 | 34. | Lever Arm | | 20 | |
| 46. | Cocking Pin | 15 | 70. | Lever Pin | | 15 | |
| 68. | Connection Pin | 15 | 49. | Lock Screw | | 15 | |
| 25. | Firing Pin | 30 | 35. | Main Spring | | 40 | |
| 26. | Firing Pin Bushing | 30 | 36. | Main Spring Rod | | 30 | |
| 27. | Fore-end Iron | 1 50 | 71. | Stock (Finished) | 1 | 0 00 | |
| 47. | Guard Screw | 15 | 51. | Side Plate Screw | | 15 | |
| 28. | Hammer | 1 00 | 37. | Sear | | 40 | |
| 69. | Hammer Pin | 15 | 38. | Sear Spring | | 20 | |
| 29. | Indicator | 30 | 72. | Sear Pin | | 15 | |
| 30. | Indicator Spring | 20 | 39. | Safety Rod | | 30 | |
| | Indicator Spring Screw | 15 | 40. | Safety Slide | | C0 | |



| No. | E | ach |
|-----|----------------------------------|-----|
| 50. | Safety Slide Spring | |
| | Screw \$0 | 15 |
| 41. | Safety Slide Spring | 30 |
| 42. | Trigger | 40 |
| | Trigger Spring | 15 |
| 53. | | 15 |
| 44. | | 50 |
| 52. | Tang Screw (Front) | 15 |
| All | other parts same as Hamm Gun. | er |

| Blued | Steel | | | • • | | \$ 15 | 00 | |
|-------|-------|------|------|-----|--|----------|----|--|
| Brown | | | | | | | 00 | |

REMINGTON 22 CAL. REPEATING RIFLE

| F | REV | AINGTON 22 0 | CAL | |
|------|--------------|---|-------|---|
| Pa | rt | Pr | ice , | |
| w | | | | |
| | 1. | Action Bar\$2 Action Bar Plunger | .50 | |
| W | 2. | Action Bar Plunger | 19 | |
| W | 3. | Action Bar Plunger | | |
| | | Pin | 15 | |
| W | 4. | Action Bar Spring | 15 | |
| W | 5A. | Barrel, Grade 12A 7 | 50 | |
| W | 6 B . | Barrel, Grade 12B 7 | 50 | |
| W | 7. | Action Bar Spring Barrel, Grade 12A 7 Barrel, Grade 12B 7 Breech Block 2 | 50 | |
| W | 71/2. | Breech Block, com- | | |
| | - | plete 3 | 75 | |
| W | 8. | Butt Plate, 12A | 75 | |
| W | 10. | Butt Plate, 12A Butt Plate Screws (2), | | |
| | | each | 15 | |
| W | 11. | Carrier 1 | | |
| W | 12. | Carrier Dog | 50 | |
| W | 13. | Carrier Dog Pin (same | | |
| | | as Nos. 16 and 21) | 15 | |
| W | | Carrier Dog Spring | 15 | |
| W | | Cartridge Stop | 40 | |
| W | 16. | Ejector Pin (same as | - | |
| | | Nos. 13 and 21) | 15 | |
| | 17. | Extractor | 50 | |
| W | 18. | Extractor Plunger | 15 | |
| W | 19. | Extractor Extractor Plunger Extractor Spring | 15 | |
| W | 20. | Firing Pin | 50 | |
| W | 21. | Firing-Pin Pin (same | | |
| | | as Nos. 13 and 16) | 15 | |
| | 22. | Firing Pin Spring | 15 | |
| W | 23. | Firing Pin Spring | 1.00 | |
| | | Guide | 15 | L |
| | 24A. | Fore End, Grade 12A 1 Fore End, Grade 12B 1 Fore-End Escutcheon | 25 | |
| | 24B. | Fore End, Grade 12B 1 | 25 | |
| W | 26. | Fore-End Escutcheon | | ŀ |
| Real | 200 | (2), each | 15 | |
| W | 27. | Fore-End Screws (2), | | |
| | | each | 15 | |
| W | 28. | Front sight Guard, Grade 12A 5 | 35 | |
| W | 29A. | Guard, Grade 12A 5 | 00 | |
| W | 30. | Hammer | 95 | |
| W | 31. | Hammer Bushing Hammer Pin | 15 | |
| W | 32. | Hammer Pin | 15 | ŀ |
| W | 33. | Magazine Follower | 15 | |
| W | 34. | Magazine Pin | 15 | |
| W | | Magazine Plug | 40 | |
| W | | Ejector Spring | 15 | 1 |
| W | | Ejector Spring Screw Magazine Ring (1 on | 15 | 1 |
| W | 38. | Magazine King (1 on | | 1 |
| - | 00 | Reg., 2 on Gal.) | 55 | 1 |
| ·W | 39. | Magazine Screw | 15 | 1 |

| No. | | Ea | ch |
|------------|--|------|----------|
| 0. | Barrel Loop | \$1 | 50 |
| 3. | Butt Plate | φı | 75 |
| 54. | Butt Plate Screw | | 15 |
| 4. | Bridle | | 30 |
| 3. | Bridle Bridle Screw | | 15 |
| X. | D. & E. Catch, Complete | 1 | 50 |
| 5. | D. & E. Large Part | | 90 |
| 6. | D. & E. Small Part | | 60 |
| 7. | D. & E. Spring | | 30 |
| 74. | D. & E. Pin | | 15 |
| 56. | D. & E. Screw | | 15 |
| 75. | D. & E. Spring Screw | | 15 |
| 8. | Extractor Pin | 1 | 00 |
| 64. | Extractor Pin | | 15 |
| 57. | Extractor Screw | | 15 |
| 1. | Firing Pin Firing Pin Seat | | 30 |
| 2. | Firing Pin Seat | | 30 |
| 76. | Fore-End, complete Fore-End, Wood only Fore-End Wood Screw | 4 | 00 |
| 77. | Fore-End, wood only | 2 | 00 |
| 9. | Fore-End Wood Screw | | 15 |
| 58. | Fore-End Iron | 1 | 50 15 |
| 10. | Fore-End Screw Trigger Guard | 1 | 00 |
| 79. | Guard Pin | 1 | 15 |
| 11. | Hammer | 1 | 00 |
| 59. | Hammer Screw | - | 15 |
| 12. | Locking Bolt | | 60 |
| 13. | Lever | 1 | |
| 14. | Lever Arm | | 30 |
| 15. | Lever Spring | | 30 |
| 60. | Lever Screw | | 15 |
| 80. | Look complete | 3 | 00 |
| 16. | Main Spring (Spiral) | | 40 |
| 17. | Main Spring (Spiral) Main Spring Rod Main Spring (Flat) | | 30 |
| 81. | Main Spring (Flat) | | 75 |
| 66. | Roll | | 15 |
| 82. | Rosette | | 30 |
| 61. 18. | Rosette Screw | | 15 |
| 19. | Sear Spring | 19 | 40 20 |
| 62. | Sear Spring Screw Sear Spring Screw Sear Spring Pin | | 15 |
| 83. | Sear Spring Pin | | 15 |
| 84. | Stock (Finished) | 10 | |
| 85. | Sight | | 15 |
| 63. | Side Plate Screw | 6 | 15 |
| 22. | Trigger | | 40 |
| 65. | Tang Screw | | 15 |
| 86. | Trigger Pin | 1100 | 15 |
| 20. | Trigger Plate | . 1 | 50 |
| 64. | Trigger Plate Screw | | 15 |
| 21. | Tumbler | . 77 | 75 |
| | New Barrels Fitted to | 121 | |
| | Hammon Cuns | 2 30 | |

Parts for Hammer Gun No. 0.

Hammer Guns

Blued Steel\$15 00 Browning Barrels 5 00

| | | - |
|----------|---|-------|
| Part | Pri | ce |
| W 40. | Magazine Spring, 12A \$0 | 15 |
| W 42. | Magazine Tube, Inner, | 10 |
| | 12A | 65 |
| W 42 | Magazine Tube, Inner | 00 |
| | complete, 12A 2 | 50 |
| W 44. | Magazine Tube, Outer, | 90 |
| | 12A 1 | 25 |
| W 46. | 12A 1 | |
| W 47. | Main Spring Main Spring Rod | 15 |
| W 52A. | Bacainan Guida 194 0 | 6.5 |
| W 53. | Receiver, Guide 12A 6 | 25 |
| W 35. | Receiver Bushing, | - |
| W 54. | Plain | 20 |
| W 54. | Receiver Bushing, * | |
| W 56. | Threaded Receiver Bushing Stud | 15 |
| | Receiver Busning Stud | 15 |
| W 57. | Retainer | 15 |
| W 58. | Safety | 15 |
| W 59. | Safety Plunger | 15 |
| W 60. | Safety Plunger Pin | 15 |
| W 61. | Safety Spring | 15 |
| W 62A. | Stock, Grade 12A 2 | 50 |
| W 62B. | Stock, Grade 12B 2 | 50 |
| W 62C. | Safety Plunger Pin. Safety Plunger Pin. Safety Spring Stock, Grade 12A 2 Stock, Grade 12B 2 Stock, Grade 12C 2 | 50 |
| W 66. | Tanc-down berow | 25 |
| W 68. | Trigger 1 | 00 |
| W 70. | Trigger Spring | 15 |
| W 71. | Trigger Spring Case | 15 |
| W 72-73 | 3. Wiping Rod | 25 |
| W 75. | Plug Screw (2), each | 15 |
| W 78. | Magazine Lever | 35 |
| W 79. | Magazine Lever | |
| | Spring Magazine Lever Pin | 15 |
| W 80. | Magazine Lever Pin | 15 |
| W 98. | Rear Sight Base | 25 |
| W 981/2. | Rear Sight, complete 1 Rear Sight Finger Piece and Step | 00 |
| W 104. | Rear Sight Finger | |
| | Piece and Step | |
| | (Octagon Barrel) | 50 |
| W 105. | Rear Sight Finger | |
| | Piece and Step | |
| | (Round Barrel) | 50 |
| W 102. | Rear Sight Screw | 15 |
| W 28. | Front Sight | 40 |
| 1.00 | Special for | |
| Nos. | 12B AND 12C GRADES | in an |
| W 9. | Butt Plate\$1 | |
| W 41. | Magazine Spring Magazine Tuge, Inner | 15 |
| W 43. | Magazine Tuge, Inner | 65 |
| W 45. | Magazine Tube, Outer 1 | 25 |
| | | |

17

| 18 BOURNE & BOND | -640 S. FOURTH STREET-LOUISVILLE, KENTUCKY |
|--|---|
| WINCHESTER RE | EPEATING SHOTGUNS - COMPONENT PARTS, MODEL 1897 |
| 2297 (01 32097 (01 3 | 36397 Action Slide complete 5 36397 Action Slide Lock Release Plunger Pin 11 35997 Action Slide Lock Release Plunger Pin 12 35997 Action Slide Lock Release Plunger Pin 12 35997 Action Slide Lock Release Plunger Pin 12 36197 Action Slide Lock Release Plunger Pin 12 36197 Action Slide Hook 12 36197 Action Slide Hook 12 36197 Action Slide Hook 12 36197 Firing Pin 14 2297 Breech Bolt 5 25097 Firing Pin Lock Screw 11 25197 Firing Pin Lock Screw 11 25197 Firing Pin Lock Screw 11 26197 Firing Pin Stop Pin 11 26197 Firing Pin Lock Screw 11 31197 Extractor Plunger, right-hand 11 |
| Image: bit with the state of the s | 34897 Cartridge Guide Friction Spring 1 34797 Carrier Pin Stop Screw \$0 15 32897 Cartridge Guide Stop Screw \$0 16 32997 Cartridge Guide Stop Screw 15 6597 32997 Cartridge Stop, right-hand 75 7597 Magazine Spring 2 33397 Cartridge Stop Screw, right-hand 75 7597 Magazine Stop Screw 4 3397 Cartridge Stop Screw, right-hand 75 7397 Magazine Stop Screw 2 33397 Cartridge Stop Screw, right-hand 15 32697 Magazine Stop Screw 16 43997 Cartridge Stop Screw, right-hand 15 32697 Magazine Stop Screw 12 43997 Cartridge Stop Screw, left-hand 15 32697 Magazine Stop Screw 13 5097 Ejector Spring 20 8897 Trigger P in 14 43997 Cartridge Stop Screw 15 33497 Receiver Shank Bolt 14 20887 Figer P in 15 33497 Receiver Shank Bolt 19 19 |
| 36891 Adjusting Sleeve \$4 25 36997 Adjusting Sleeve 125 37 37 197 Adjusting Sleeve Lock 57 37197 Adjusting Sleeve Lock Scr 15 297 Barrel 11 88 37297 Barrel 50 37397 Barrel Chamber Ring 50 37397 Barrel 15 267 Screws (2), each 15 50 50 | OMPONENT PARTS MODEL 1897, "TAKE DOWN" 37497 Extension Stop Screw \$0 50 37597 Magazine Band 300 38297 Magazine Stop Screws (2), each 11 37697 Magazine Band 132 38397 Magazine Stop Screws (2), each 11 37797 Magazine Band Bushing 63 38497 Magazine Stop Screws (2), each 12 37897 Magazine Band Bushing Screws 63 38497 Magazine Stop Screws (2), each 13 37897 Magazine Band Bushing Screws 63 38497 Magazine Locking Pin and Spring 50 (2), each 15 38697 Magazine Locking Pin and Spring 50 38097 Magazine Plug Screws (2), each 15 4037 7. D. Magazine complete 7 38097 Magazine Plug Screws (2), each 15 4037 7. D. Magazine Follower 22 38097 Magazine Plug Screws (2), each 15 40397 7. D. Magazine Follower 7 38097 Magazine Plug Screws (2), each 15 40397 7. D. Magazine Follower 7 |
| 192 Barrel, round 292 Barrel, carbine 392 Barrel, carbine 592 Barrel, unsket 2929 Breech Bolt 2392 Extractor 2492 Extractor Pin 2592 Fring Pin 2692 Fring Pin Stop Pin 2692 Fring Pin Stop Pin 2792 Ejector Guide 2893 Butt Pinte 3994 Butt Stock 3995 Butt Plate 3992 Butt Plate Screws (2), each 3993 Butt Stock complete 3994 Carrier Stop Pin 3792 Carrier Stop Pin 3792 Carrier Stop Pin 3792 Carrier Stop Spring 3932 Carrier Stop Spring 3932 Carrier Stop Spring 3932 Cartridge Guide, left-hand, .32 calibre, con 4092 Cartridge Stop Spring 4192 Cartridge Stop Spring 4192 Cartridge Stop Spring 4192 Cartridge Guide, left-hand, .32 calibre, con 4592 Eatror Complete | 1 250 00011101111111101, MODELL 1002 1 255 1 255 1 255 3 84 1 155 1 567 1 155 1 567 1 155 1 567 1 155 1 567 1 155 1 567 1 155 1 567 1 155 1 567 1 155 1 567 1 155 1 569 1 155 1 569 1 100 100 100 100 1 100 100 100 100 100 1 100 100 100 100 100 100 1 100 100 100 100 100 100 100 1 100 100 100 100 100 100 100 100 1 100 100 100 <td< td=""></td<> |

| | | | 2662 | | 4192 8792 00 |
|------|----------------------------|-----|------|--------|--------------------------------|
| 6392 | | \$0 | 95 | 1 7992 | Magazine Ring \$0 82 |
| 6492 | Hammer Stirrup | | 32 | 8092 | Magazine Ring Pin 15 |
| 6592 | Hammer Stirrup Pin | | 15 | 7392 | Magazine complete 3 06 |
| 6292 | Hammer complete | 1 | 56 | 8292 | Receiver with Lower Tang 13 25 |
| 6692 | Locking Bolt, right-hand | | 69 | 8392 | Lower Tang 1 69 |
| 6792 | Locking Bolt, left-hand | | 69 | 8492 | Hammer Screw 15 |
| 6892 | Locking Bolt Pin | | 15 | 8192 | Receiver complete 13 44 |
| 6992 | Locking Bolt Pin Top Screw | | 15 | 9292 | Rear Band, Carbine 82 |
| 7092 | Mainspring | | 63 | 9392 | Rear Band Screw, carbine 15 |
| 7192 | Mainspring Screw | | 15 | 8592 | Spring Cover 82 |
| 7292 | Mainspring Strain Screw | | 15 | 8692 | Spring Cover Screw 15 |
| 7492 | Magazine Tube | 1 | 38 | 8792 | Trigger 80 |
| 7592 | Magazine Follower | | 15 | 8892 | Trigger Pin 15 |
| 7692 | Magazine Spring | | 20 | 8992 | Trigger Spring 15 |
| 7792 | Magazine Plug | | 32 | 9092 | Trigger Spring Screw 15 |
| 7892 | Magazine Plug Screw | | 15 | 9192 | Upper Tang Screw 15 |

75 10

 $\begin{array}{r} 40\\ 50\\ 15\\ 10\\ 75\\ 10\\ 50\\ 50\\ 75\\ 25\\ \end{array}$

10


....

COMPONENT PARTS OF THE Winchester Repeating Rifle, Model 1890, 22 Caliber

| 35290 | | 75 | 0 / | |
|-------------|------------------------------------|------|---------------|--|
| 35490 | | 15 | | 26290 |
| 36590 | | 1 00 | | |
| 35590 | | 15 | | |
| 190 | | 6 25 | | |
| 3090 | | 2 82 | | 8290 P 26490 4290 |
| 3190 | | 1 07 | - | |
| 3290 | | 15 | | |
| 2990 | Butt Stock complete | 3 13 | | 26590 |
| 2290 | | 2 50 | 4 | 13690 7590 |
| 2390 |) Extractor | 44 | 1 | |
| 2490 | | 15 | 7090 | |
| 2590 |) Firing Pin and Spring | 10 | IL CREAT | 26190 |
| 10590 | | 15 | | |
| 25790 | 0 Firing Pin Stop | 25 | | |
| 2589 | 0 Firing Pin Stop Screws (2), each | 15 | Contrast of | |
| 219 | 0 Breech Bolt complete | 4 | 35 | 290 |
| 6490 | | 15 | - | |
| 659 | 0 Hammer Stirrup Pin | 1 07 | | 3490 |
| 629 | 0 Hammer complete | 1 38 | and the state | |
| 349 | | 1 30 | - | |
| 1329 | | 15 | E | 390 |
| 1359 | | 15 | | |
| 1339 | | 15 | - A. 24. | |
| 1349 | | 15 | | |
| 2559 339 | | 2 00 | 23 4 14 | |
| 1989 | | 1 56 | 1 8290 | Receiver |
| 1989 | | 1 13 | 13690 | 2 29 |
| 1999 | | 15 | 26290 | Assembling Screw |
| 1979 | | 15 | 26390 | Assembling Screw Stop Pin 15 |
| 769 | | 15 | 26490 | Assembling Screw Bushing 15 |
| 759 | 0 Magazine Follower | 15 | 26590 | Slide Cover 25 |
| 2009 | 0 Magazine Tube inside complete | 1 63 | 26690 | Slide Cover Stop Screw |
| 1969 | 0 Magazine Friction Spring | 15 | 8190 | Receiver complete 10 69 |
| 2609 | 0 Magazine Ring, front | 44 | 8790 | Trigger |
| 2619 | 0 Magazine Ring, rear | 63 | 8890 | Trigger Pin |
| 809 | Magazine Ring Pin | 15 | 8990 | Trigger opring |
| 709 | Mainspring | 50 | 9090 | |
| 719 | Mainspring Screw | 15 | 9190 | Ubber rang bulew |
| 729 | | 15 | 20590 | Wiping Rod 20 |
| | | | | I much a also aglibar of rife for which they are |

When ordering parts, always give their name and number, also caliber of rifle for which they are wanted. Is possible, also give number of the rifle.


Savage Model 1907 Automatic Pistol Component Parts



COMPONENT PARTS FOR SAVAGE PISTOLS

*Not supplied on order. Pistol must be returned to Factory to have this part fitted.

BOURNE & BOND-640 S. FOURTH STREET-LOUISVILLE, KENTUCKY WINCHESTER HAMMERLESS REPEATING SHOTGUN



When ordering parts always give their name and number, also gauge of shotgun for which they are wanted and number of gun if possible, also tell whether Standard, Tourna-ment, Trap or Pigeon grade. **It is necessary to send guard to factory to have these parts fitted. *In replacing part marked thus it is necessary to send gun to factory to be fitted.

LIST OF


| No. 1. Barrel complete, with extractor, forearm and sights | | *In | replacing part marked t | hus it |
|--|------|------|-------------------------|--------|
| extractor, forearm and sights \$2 10 No. 2. Stock with receiver & butt plate, No. 27 85 No. 3. Stock only, No. 27 45 No. 4. Forearm, No. 27 15 No. 5. Rear sight 08 No. 6. Rear sight screw 02 No. 7. Front sight 05 No. 8. Trigger 12 No. 9. Hammer 15 No. 10. Breech block 20 No. 11. Thumb screw 02 No. 12. Main spring 10 No. 13. Firing pin 05 No. 14. Take-down screw 10 No. 15. Extractor 15 No. 16. Breech block complete, of Nos. 10. 11 | No | . 1. | Barrel complete, with | |
| and sights | | | | |
| No. 2. Stock with receiver & butt plate, No. 27 85 No. 3. Stock only, No. 27 45 No. 4. Forearm, No. 27 15 No. 5. Rear sight 08 No. 6. Rear sight 02 No. 7. Front sight 05 No. 8. Trigger 12 No. 9. Hammer 12 No. 10. Breech block 20 No. 11. Thumb screw 20 No. 12. Main spring 10 No. 13. Firing pin 05 No. 14. Take-down screw 10 No. 15. Extractor 15 No. 16. Breech block complete, of Nos. 10. 11. 32 | | | | \$2 10 |
| No. 3. Stock only, No. 27 45 No. 4. Forearm, No. 27 15 No. 5. Rear sight 27 15 No. 6. Rear sight 27 15 No. 6. Rear sight 27 16 No. 7. Front sight 02 12 No. 8. Trigger 12 15 No. 9. Hammer 15 15 No. 14. Thumb screw C8 10 No. 13. Firing pin 10 10 No. 14. Fake-down screw 10 10 10 No. 15. Extractor 10 10 13 32 No. 16. Breech block complete, of No. 10 11 13 32 | No. | . 2. | Stock with receiver | |
| No. 3. Stock only, No. 27 45 No. 4. Forearm, No. 27 15 No. 5. Rear sight 27 15 No. 6. Rear sight 27 15 No. 6. Rear sight 27 16 No. 7. Front sight 02 12 No. 8. Trigger 12 15 No. 9. Hammer 15 15 No. 14. Thumb screw C8 10 No. 13. Firing pin 10 10 No. 14. Fake-down screw 10 10 10 No. 15. Extractor 10 10 13 32 No. 16. Breech block complete, of No. 10 11 13 32 | | | & butt plate, No. 27 | 85 |
| No. 4. Forearm, No. 27 15 No. 5. Rear sight 08 No. 6. Rear sight screw 02 No. 7. Front sight 05 No. 8. Trigger 12 No. 9. Hammer 15 No. 10. Breech block 20 No. 10. Breech block 20 No. 11. Thumb screw 20 No. 12. Main spring 10 No. 13. Firing pin 05 No. 14. Take-down screw 10 No. 15. Extractor 15 No. 16. Breech block complete, of 0 No. 10. 13 32 | No. | . 3. | Stock only, No. 27 | 45 |
| No. 6. Rear sight screw 02 No. 7. Front sight 05 No. 8. Trigger 12 No. 9. Hammer 15 No. 10. Breech block 20 No. 11. Thumb screw 28 No. 12. Main spring 10 No. 13. Firing pin 05 No. 14. Take-down screw 10 No. 15. Extractor 15 No. 16. Breech block complete, of Nos. 10 | No. | . 4. | Forearm, No. 27 | 15 |
| No. 7. Front sight 05 No. 8. Trigger 12 No. 9. Hammer 15 No. 10. Breech block 20 No. 11. Thumb screw 68 No. 12. Main spring 10 No. 13. Firing pin 05 No. 14. Take-down screw 10 No. 15. Extractor 15 No. 16. Breech block complete, of Nos. 10. 11. | No. | . 5. | Rear sight | 08 |
| No. 8. Trigger 12 No. 9. Hammer 35 No. 10. Breech block 20 No. 11. Thumb screw 68 No. 12. Main spring 10 No. 13. Firing pin 05 No. 14. Take-down screw 10 No. 15. Extractor 15 No. 16. Breech block complete, of No. 11. 13 32 | No. | | Rear sight screw | |
| No. 9. Hammer 35 No. 10. Breech block 20 No. 11. Thumb screw 20 No. 12. Main spring 10 No. 12. Main spring 10 No. 13. Firing pin 05 No. 14. Take-down screw 10 No. 15. Extractor 15 No. 16. Breech block complete, of Nos. 10 | | | Front sight | 05 |
| No. 10. Breech block 20 No. 11. Thumb screw (8 No. 12. Main spring 10 No. 13. Firing pin 05 No. 14. Take-down screw 10 No. 15. Extractor 15 No. 16. Breech block complete, of Nos. 10. 11. | | | Trigger | |
| No. 11. Thumb screw (8) No. 12. Main spring 10 No. 13. Firing pin 05 No. 14. Take-down screw 10 No. 15. Extractor 15 No. 16. Breech block complete, of Nos. 10. 11. | | | Hammer | |
| No. 12. Main spring 10 No. 13. Firing pin 05 No. 14. Take-down screw 10 No. 15. Extractor 15 No. 16. Breech block complete, of Nos. 10 | | | Breech block | |
| No. 13. Firing pin 05 No. 14. Take-down screw 10 No. 15. Extractor 15 No. 16. Breech block complete, of Nos. 10 | | | | |
| No. 15. Extractor 15 No. 16. Breech block complete, of Nos. 10, 11, 13 32 | | | Main spring | |
| No. 15. Extractor 15 No. 16. Breech block complete, of Nos. 10, 11, 13 32 | | | Firing pin | |
| No. 16. Breech block complete, of Nos. 10, 11, 13 32 | | | Take-down screw | |
| of Nos. 10, 11, 13 32 | | | Extractor | 15 |
| No. 17. Working parts com- plete, consisting of | No. | 16. | | |
| No. 17. Working parts com- | | - | of Nos. 10, 11, 13 | 32 |
| plete consisting of | No. | 17. | Working parts com- | |
| proto, sonsisting or | | | plete, consisting of | |
| Nos. 8, 9, 10, 11, 12, | 1 | | Nos. 8, 9, 10, 11, 12, | |
| 13, 21, 22, 23, 24, 25 1 10 | 1000 | | | 1 10 |
| No. 18. Walnut stock only No. | NO. | 18. | | |
| 027 75 | 1 | - | 027 | |
| No. 19. Forearm for No. 027 20 | | | Forearm for No. 027 | |
| No. 20. Receiver 30 | | | Receiver | |
| No. 21. Lock 30 | | | Lock | 30 |
| No. 22. Pin that fits in lock | NO. | 22. | | |
| under breech block 01 | | 00 | | 01 |
| No. 23. Bushing that holds | NO. | 23. | Bushing that holds | |
| main spring in lock 03 | - | ~ | | |
| No. 24. Screws that holds lock | NO. | 24. | | |
| in receiver, per pair 06 | - | 0- | | 06 |
| No. 25. Pin that holds ham- | NO. | 20. | | 0.1 |
| mer in lock 01 | - | 0.0 | | |
| No. 26. Butt plate 10 | NO. | 26. | Butt plate | 10 |
| | | | | |

20


COMPONENT PARTS-MODEL 12

| | COMIN ON LIVE P | ANIS-WODEL 12 |
|----------------|---|---|
| 35212 | Action slide, Std. grade \$5 8: | 2 15412 Butt stock bolt\$0 20 |
| 100412 | Act. slide. Tournament | 15512 Butt stock bolt washer 15 |
| | Trap or Pigeon grade 7 1: | 18712 Butt stock bolt comp. 32 |
| 35312 | Action slide handle, | 3412 Carrier, Standard grade 3 13 |
| | Standard grade 88 | |
| 106312 | Action slide handle, | |
| | Tournament grade 5 0: | Trap or Pigeon grade 3 88 5 50312 Carrier plunger |
| 106412 | Act. slide handle, Trap | |
| | D' D' | Partie Pringer opring 10 |
| 35612 | Action slide sleeve | 5512 Carrier complete, |
| | BILLE BILLE | Standard grade 3 50 |
| 36312 | Action slide complete, 65 | |
| 00014 | | Tournament, Trap or |
| 36412 | Standard grade 7 32 | |
| oons | Action slide complete, Tournament grade12 82 | 50612 Carrier pivot 15 |
| 36512 | Act alide complete W | |
| 00014 | Act. slide complete, Trap | 20712 Cartridge cut off 1 25 |
| 49212 | or Pigeon grade18 32 | 50712 Ejector with spring 75 |
| 10212 | Action slide handle re- | 50712 Ejector with spring. 75 15012**Hammer spg. rod gd. 25 16012**Hammer spring guide |
| 40919 | taining spring 15 | 16012**Hammer spring guide |
| 10012 | **Action slide lock with | rod pin 15 |
| 49412 | spring 2 32 | 6212**Hammer complete, |
| 49412 36012 | Action slide lock pivot 15 | Standard grade 1 88 |
| | Action slide spring 25 | 6312**Hammer complete, |
| 36912 | Adjusting sleeve 1 25 | Tournament, Trap or |
| 37012 | Adjusting sleeve lock. 38 | Pigeon grade 2 69 |
| 37112 | Adj. sleeve lock screw 15 | 13112 Hammer pin 15 |
| 112 | *Barrel | 14312 Hammer spring 15 |
| 212 | Barrel with raised | 7412 Magazine tube |
| | matted rib 91 ar | 37612 Magazine band 1 55 |
| 374312 | *Barrel. Tournament | 37712 Mag. band bushing 63 |
| | Trap or Pigeon grade | 37812 Magazine band bush- |
| | (Vent, Rib Model)69 50 *Vent. Barrel Rib39 00 | ing screws (2), each 15 |
| 452612 | *Vent. Barrel Rib 39 00 | 7512 Magazine follower 32 |
| 37212 | -Darrel chamber ring. 57 | 38512 Magazine locking pin |
| 49512 | Barrel chamber ring | and enring 50 |
| | screws (2), each 15 | 38612 Mag. lock pin spring 32 7712 Magazine plug 75 38112 Magazine plug stop 35 38012 Magazine plug screws 35 |
| 2212 | Breech bolt, Std. grade 7 50 | 7712 Magazine plug 15 |
| 165212 | Breech bolt, Tourna- | 38112 Magazine plug stop 38 |
| | ment, Trap or Pigeon | 38012 Magazine plug screws |
| | grade 8 13 | (2), each 15 |
| 49612 | Breech bolt ret. lever 88 | 7612 Magazine spring 20 |
| 49712 | Breech holt retaining | |
| | lever pin 15 | 7312 Magazine complete11 38 8212 *Receiver, Std. grade25 63 |
| 30912 | Extractor, right hand 75 Extractor, left hand 63 | 8312 *Receiver, Tournament |
| 31012 | Extractor, left hand 63 | |
| 49812 | Ext. spring, right hand 15 | or Trap grade35 00 8412 *Receiver, Tournament |
| 49912 | Ext. spring, left hand 15 | |
| 50012 | Extractor spring | or Trap grade (Vent, |
| and the second | plunger, right hand 15 | rib model) (with receiver rib)38 25 |
| 31312 | plunger, right hand 15 Ext. pin, left hand 15 | receiver rib)38 25 |
| 2512 | Firing pin | 33412 Receiver shank 38 |
| 21412 | | 13612 *Guard 5 19 |
| 50112 | Firing pin retractor 38 | 51012 Guard screw 15 |
| 60212 | Firing pin retr. screw 15 Firing pin retr. spring 15 | 8112 *Receiver complete, |
| 2112 | Firing pin retr. spring 15 Breech bolt complete | Standard grade31 32 |
| 2112 | Breech bolt complete, | 9012 *Receiver complete, |
| 2312 | Standard grade11 55 | Tour. or Trap grade 40 69 |
| 2012 | Breech bolt complete Tournament, Trap or | 9112* Receiver complete, |
| | Pigeon made | Tour. or Trap grade |
| 3112 | Pigeon grade12 19 | Tour. or Trap grade (Vent, Rib model) (with rec. rib)43 94 |
| 3212 | Butt plate 75 | (with rec. rib)43 94 |
| 3412 | Butt plate screws (2), | 50812 *Receiver extension 3 00 |
| 010 | each 15 | 8712**Trigger 88 |
| 2912 | Butt stock complete, | 17912 Trigger lock 50 |
| 9019 | Standard grade 7 25 | 18012 Trigger lock plunger 15 |
| 3012 | Butt stock complete, | 18112 Trigger lolck plg. spg. 15 |
| 0-10 | Tournament grade 26 25 | 19112 Trigger lock plunger |
| 3512 | Butt stock complete, | 18112 Trigger lolck plg. spg. 15 19112 Trigger lock plunger and spring complete 75 |
| | Tour. grade (Vent Rib | 8912 Trigger spring 15 |
| | model) with Winches- | 8812 Trigger pin 15 |
| | ter Recoil Pad32 19 | |

ter Recoil Pad.....32 19 PARTS HAMILTON RIFLE MODEL 27-H, 22 CALIBER



The smallest repair part ordered that we can profitably handle is 25c. This means if you want only one article and it is listed at a price lower than 25c, you will be obliged to remit 25c for it, this being the minimum mail order that we can handle for repair parts.



Browning Automatic Shotgun

21

COMPONENT PARTS --- GRADE 1, 12 AND 16 GAUGE

State Gauge when Ordering

| | TO OTATE WILLOUD | CALLOF DADTO ADE FOD | CINCE THEY DIFFED IN CITE | 16 & 10 CALLCE |
|----------------------|------------------|----------------------|------------------------------|----------------|
| CARE SHOULD BE TAKEN | O STATE WHICH | GAUGE PARIS ARE FUR | , SINCE THEY DIFFER IN SIZE. | 10 & 12 GAUGE. |
| | | | | |

| No. | Part Price | No. | Part Pr | ice N | o.] | Part Price |
|-------------------|--|------|-----------------------------------|-------|-------|------------------------------------|
| A-1 | Action spring\$0 25 | A-28 | Extractor pin, left hand\$0 | 15 A | -57 N | Iagazine spring\$0 25 |
| A-2 | Action spring follower 15 | A-29 | Extractor spring, left hand | | -58 M | Lagazine spring retainer 15 |
| A-3 | Action spring plug and pin 15 | A-30 | Extractor, right hand | 25 A | -59 M | fagazine tube 1 90 |
| A-4 | Action spring tube | A-31 | Extractor pin, right hand | 15 A | | fainspring 65 |
| A-5 | Barrels, all types. See other literature | A-32 | Extractor spring, right hand | 25 A | | fainspring screw 15 |
| A-3 | for prices and descriptions | A-33 | Firing pin | | | perating slide 1 50 |
| A-6 | Barrel extension | A-34 | Firing pin stop pin | 15 A | -63 R | teceiver |
| A-7 | Breech bolt 5 00 | A-35 | | 50 A | -64 R | ecoil spring |
| A-8 | Butt plate 1 25 | A-36 | Friction piece bronze | 25 A | -65 S | afety |
| A-9 | Butt plate screw 15 | A-37 | Friction ring | 15 A | -66 S | afety lever |
| A-10 | Butt stock complete (Includes No. 8 | A-38 | Friction spring | 25 A | -67 S | afety lever pin 15 |
| | and two screws No. 9)10 95 | A-39 | Hammer assembled (Includes No. 40 | A | -68 S | afety spring 15 |
| A-11 | Butt stock swivel 40 | | 41-42-43) 1 | 00 A | -69 S | Safety sear 50 |
| A-12 | Carrier Assembled (Includes No. 13- | A-40 | Hammer | 55 A | -70 S | afety sear follower 15 |
| | 14-15-16-17) | A-41 | Hammer pin | | | afety sear spring 15 |
| A-13 | Carrier | A-42 | Hammer roll | | | Screw for No. 18-23 or 50 15 |
| A-14 | Carrier dog | A-43 | Hammer roll pin | | | Sight base 1 05 |
| A-15 | Carrier dog follower 15 | A-44 | Link 1 | | | light bead for plain barrel 15 |
| A-16 | Carrier dog pin 15 | A-45 | Link pin | | | Sight bead for rib barrel 15 |
| A-17 | Carrier dog spring 15 | A-46 | Locking block 1 | | | Sling strap 1 50 |
| A-18 | Carrier latch assembled 1 25 | A-47 | Locking block latch | 00 | | ang screw for pistol grip stock 15 |
| A-19 | Carrier latch button 15 | A-48 | Locking block latch pin | 15 A | -78 1 | lang screw for straight grip butt |
| A-20 | Carrier screw 15 | A-49 | Locking block latch spring | 15 | | stock 15 |
| A-21 | Carrier spring 25 | A-50 | Lock screw | 15 A | -79 T | rigger 1 00 |
| A-22 | Carrier spring rivets 15 | A-51 | Magazine cap without swivel | 75 A | | Trigger pin 15 |
| A-23 | Cartridge stop 75 | A-52 | Magazine cap with swivel 1 | | | rigger spring 25 |
| A-24 | Cartridge stop spring 15 | A-53 | Magazine cut-off | 75 A | -82 T | Trigger plate 5.00 |
| A-25 | Ejector 25 | A-54 | Magazine cut-off spring | | | frigger plate screw-front 15 |
| A-26 | Ejector rivet 15 | A-55 | Magazine cut-off spring screw | | -84 I | frigger plate screw—rear 15 |
| A-27 | Extractor, left hand 25 | A-56 | Magazine follower | 25 | | |
| The second second | | | | | | |

| 22 BC | URNE & E | BOND-640 S | FOURT | TH STR | REET-LOUISVILLE, KENTUCKY |
|---------|------------------|-------------------|--|----------------|---|
| M | ODEL 24 , | REMINGTON | 22 C/ | LIBER | AUTOLOADING RIFLE PARTS |
| | | NWWWW 37 87 | 90 24 76 99-91 44 44 100 100 100 100 | | PART PRICE B.A. 1 Barrel |
| 63. E7: | | 62 8 7 7 | 145 | 20 20 99 | B.A. 78 Receiver and Stock Dowel 15 B.A. 79 Recoil Spring 15 B.A. 80 Recoil Spring Plug 15 B.A. 80 Recoil Spring Plug 15 B.A. 85 Safety 25 B.A. 86 Safety Detent Plunger 15 B.A. 87 Safety Detent Plunger 15 B.A. 88 Sear 50 B.A. 89 Sear Pin 15 B.A. 90 Sear Spring 15 B.A. 91 Sear Spring Pin 15 B.A. 92 Stock Bolt Nut 3 B.A. 94 Stock Bolt Nut Washer 15 B.A. 98 Trigger Plate 7 00 |
| 93 | | | 98 | B O 94 | B.A. 100 Trigger Pin 15 B.A. 106 Breech Block Button 15 B.A. 107 Breech Block Button Pin 15 B.A. 108 Breech Block Button Spring 15 B.A. 108 Breech Block Button Spring 15 B.A. 108 Breech Cor 25 B.A. 49½Inner Magazine Tube Complete 250 |

ORDER PARTS BY CATALOGUE NAME AND NUMBER ---- SPECIFY SERIAL NUMBER OF RIFLE

New Single Barrel Gun

MADE BY THE BEST GUN MAKERS IN THE WORLD

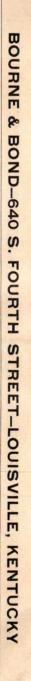


SHELL EJECTOR FOR ONLY

The new Special Single Barrel Shot Gun is made of the very best material; has fluid steed barrels; choke bored; pistol grip stock, walnut finish; rubber butt plate; large style fore-end; strong built; fully guaranteed; absolutely the best of the low priced single barrel guns on the market today. Supplied in all gauges.

| No. 1230. | Special Single | | | |
|----------------|----------------|----------|----------------|---------|
| A DEL SHE PART | 30-in barrel | | | \$8 00 |
| No. 1232. | Special Single | Gun Auto | matic Ejector, | 12-ga., |
| | 32-in. barrel | | | 8 00 |
| No. 1630. | Special Single | | | |
| | 30-in. barrel | | | 8 00 |

| No. | 1628. | Special Sin | | Automatic | | | | 00 |
|-----|-------|-------------|----------|-----------|----------|----------|---|----|
| No. | 2028. | Special Sin | ngle Gun | | Ejector, | 20-ga., | | |
| No. | 4100. | Special Sin | ngle Gun | | Ejector, | 410-ga., | | |
| | | | | | | | 1 | |



A



PRI -90 50 50 50 a wa wa wa wa wa w 12270 Stock Stock Bolt Bolt Washer non a a a a a a Ha Block Pin (2) PRICE 15 250 15 50 S 330 S 331 S 332 S 337 S 357 S 357

x x x x x x

01 00 10 00 -

00 00

15

Pin . mp

210 220 218 Ma

S

.\$0

mbled.

1

did

S

NONLINHOHNO

Escut Stock Stock

Ser

PRIC .\$0 -

nplete

a


REMINGTON NO. 6 SING Ē SHOT RIFLE

23

LYMAN SIGHTS FOR PRACTICALLY EVERY PURPOSE AND EVERY GUN

COMBINATION REAR SIGHT

24



WINDGAUGE RECEIVER SIGHT



No. 34-Lyman Windgauge Receiver Sight for rag-Jorgensen and Springfield Rifles. Price 6 50, with disc \$7 00, Tap and Drill \$0 50 No. 33-Similar to No. 34, without Windgauge. rice\$5 00 rice

IVORY SIGHTS

No. 3 No. 4 No. 3-Lyman ivory or gold bead front sight, /16" bead. Price\$1 00 No. 28-Lyman ivory or gold bead front sight, /32" bead. Price\$1 00

GLOBE TARGET FRONT SIGHT

No. 17A-Globe Target Front Sight with inter-angeable inserts. Price complete with seven in-rts, \$2 50. For Springfield 1903 and 1922 MI. ice\$4 00

MICROMETER WINDGAUGE RECEIVER SIGHT



No. 48R

No. 481 No. 48—Lyman Micrometer Windgauge Receiver Sight for Springfield Rifles. Equipped to take cup disc, and having the turndown peep. Used by all recent American teams in the International Matches. Is adjustable to half minutes of angle for elevation and eighth points for windage, and is suitable for both hunting and target work. Price\$11 00 With disc 11 50

No. 48W-For Winchester 54 Bolt Action Rifle, calibers .270 and .30-'06 Gov't. Does not require tap and drill.

No. 48M—For guns having Mauser Receivers, tap and drill necessary.

No. 48K-For Krags rifles and Carbines, tap and

No. 48K-For Arags rines and the state of the

IVORY SIGHTS





No. 26 Win.

WINDGAUGE RECEIVER SIGHT



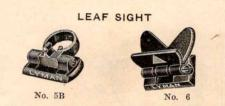
No. 38 drill for mounting\$0 50

COMBINATION REAR SIGHT

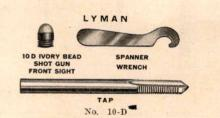


No. 1-Rem. 12

No. 2-With disc for Remington 12, 14, 24, 25 rifles. Price\$4 50



No. 5B-Lyman Combination Front Sight, re-versible globe and ivory or gold bead. Price \$1 75



rel wrench. No. 11-Lyman, Rear Sight 50

SPORTING FRONT SIGHT



No. S. F., price, each, net\$0 60

SPORTING REAR SIGHT Graduated from 50 to 300 yards.



No. W. R., price, each, net\$0 95

GUN-RIFLE AND REVOLVER CLEANERS-OILERS


REVOLVER RODS

MANAMAMANAM No. 400-Revolver rod. Brass rod. 111/2 inches long, cocobola revolving handle slotted wiper, adapt-ed for cleaning target revolvers.

and the second division of the second divisio

Price\$0 40 Brushes No. 246, 246B fit rod 22 to 45 caliber. Price\$0 10

No. 99 MARBLE REVOLVER ROD



No. 99—The screw capped, nickel plated, brass handle accommodates the other parts, also any make or size of cleaner, size is ¾ by 5 inches. 22, 32, 38 and 45 caliber. Price\$1 00

MARBLE CLEANER

No. 100—Marble's Cleaner, sections of brass gauze washers on a spirally bent steel wire, will remove all lead, copper, rust or powder residue. 22, 32, 38 and 45 caliber. Price\$0 50

ANTI RUST ROPE FOR SHOT GUNS



Anti Rust Rope for shot guns. When saturated th oil, makes it impossible to rust or become ted. Furnished in 10, 12, 16, 20 gauge. with pitted. Price\$0 60

STAR OIL CAN

From the many styles and qualities of oil cans on the market we offer the following as being the best in quality and pattern for sportsmen's usage. They are all made of good quality materials and non-leakable.

Price\$0 15






This cleaner will fit any standard rod, and is so designed as to fit entire length of the inside shot-gun barrels. Absolutely guaranteed to remove all lead from breech to muzzle and leave the barrels gun barrels. A lead from breed perfectly clean.

10, 12, 16 and 20 gauge. Price\$0 30 Extra sides for above, per pair 15

ONE DROP OILER



Ideal for guns and revolvers, small, easy to carry.\$0 25 Price



A jointed brass No. 9622-Marble Rifle Rod. NO. VO22-MATDLE Kille Rod. A jointed brass rod as stiff as a one piece rod. Connections are of steel. Rod has a patented steel swivel which permits the cleaner or cloth to revolve and follow the rifling, getting every particle of dirt, 22, 25 and 28 caliber and up.

No. 9822—Marble Rifle Rod. A jointed steel rod as stiff as a one piece rod. Connections are of steel. Rod has a patented steel swivel which permits the cleaner or cloth to revolve and follow the rifling, getting every particle of dirt, 22, 25 and 28 caliber and up. Price\$1 25



U. S. GOV. RIFLE CLEANER

25

No. 141B—Four jointed brass rod slotted and jagged, with revolving cocobola handle and threaded tip, to take brass or bristle brushes. Furnished to fit 22, 32, 38, 45 caliber rifles. Put up in canvas bag. jas tip, to fit\$0 50 Price

RIFLE CLEANING BRUSHES



Bristle brush with twisted brass core 246and shank, 22 to 45 caliber, fits No. 141 and No. 400 rod. Price\$0 10

RIFLE CLEANING BRUSHES



. 246B—Brass wire brush with twisted steel brass shank, 22 to 45 caliber, fits No. 141 and No. core, brass ... No. 400 rod. Price

> No. 232

Flannel Wiper

Price

No. 3GN

.....\$0 10

Wormer


10

10

15

Two-Prong

.





BLU

GUN OIL, SOLVENTS, GREASES



WINCHESTER RUST REMOVER Removes rust from the bores of all kinds of fire arms and from metallic instruments. 2-oz. collapsible tubes25c



WINCHESTER CRYSTAL CLEANER

Removes fouling from inside the barrel. Should be used each time immediately after shooting.

3 IN 1 OIL IN HANDY OIL CAN

Flat can 31/2x21/2x3/4 in. with detachable self-sealing spout. Cannot leak, fits into the hip pocket, contains 31/2 oz. of 3 in 1 Oil. One of the best oils in use today, light and will not gum or cake, for pistols, rifles and shot guns.



NIMROD GUN BLUER

Blued by chemical action alone. Makes old guns look like new.

Price\$1 00

NOTE-Don't put your gun away for the spring and summer without greasing metal parts with gun grease. It prevents rusting.

RECOIL PADS

Jostam Sponge Rubber Recoil Pad. Sponge rubber pads are the softest on the market. Made of high grade live rubber. Special tacks for each pad, also instruction for fitting.

Single ply sponge rubber 34 inch

thick. Price\$1 50





Jostam Sponge Rubber Recoil Pad. Sponge rubber pads are the softest on the market. Made of high grade live rubber. Special tacks for each pad, also instructions for fitting.

Two ply sponge rubber, 1 inch thick. Price\$2 00

RECOIL PADS

The New D.-W. Recoil Pad. An aid to better scores for that trap gun, duck gun or field gun. Cushion is of fine quality soft chocolate color rubber, vulcanized to a hard black rubber base.

Size A, 5½x2 inch. Size B, 5%x1% inch. Size C, 5x1 11-16 inch.

Price\$3 25

27

The No. 12 is made of the best quality chrome leather, with high grade sponge rubhigh grade sponge tube ber firmly cemented in the laces tightly to the stock, made in the the boot laces tightly to the stock, made in the following sizes:



Price\$2 00

No. 2-4% in. long. 1 11-16 in. wide. No. 3-5¹/₄ in. long. 1 23-32 in. wide. No. 4-5¹/₂ in. long. 1% in. wide.



Jostam Anti-Flinch Recoil Pad. Best grade of live red rubber vulcanized on hard rubber base plate, oblong holes through soft rubber slanting at an angle of 45 degrees. Leading trap and game shooters are using it. 1inch thick.

Small size, 5x1%. Medium size, 5%x1%. Large size, 5½x2.

Price\$3 25

Jostam Hy-Gun Recoil Pad. Patented alternating holders thru red rubber, increases resilency and takes up recoil when pressure is brought to bear from discharge. 1-inch thick.

Small size, 5x1%. Medium size, 5%x1%. Large size, 5½x2.

Price\$3 00



Hawkins Pad saves your shoulder and improves your score. Cushion is of live red rubber, soft, pliable 11/8 inch thick, vulcanized to a hard rubber base, fitted with 2 screws, made in 2 sizes, 12 gauge and 16 to 20 gauge.

Price\$3 25



No. 10-Best grade of russet leather recoil pad, soft sponge rubber cushion, well padded, laces tightly to stock, large medium, and small sizes. Price\$1 00

No. 13-Fine grade of russet leather recoil pad, rubber cushion, laces tightly to stock, large, medium and small sizes.

Price\$0 75



Heretofore the ballistics of this deservedly popular cartridge have defied all efforts to adapt an autoloading mechanism to it. Mr. Browning has solved the problem in a rifle of simple construction with few moving parts-the Remington Model 24. No. 24A. "Standard" Grade. Made in two sizes—.22 short and .22 long rifle rimfire. Both sizes cannot be used in same rifle. Specify which size is desired. Price\$25 45

SMITH & WESSON REVOLVERS

HAND EJECTOR

Model 1903

Double action with solid frame swing-out cylinder, uses regular .32 S. & W. or the .32 S. & W. Long cartridges, weight 1734 ounces, 314-414 inch barrels.

 Rub. Stk.

 No. 49.
 .32 caliber, 3¼, 4¼ and 6-inch, blued.......\$29 00

 No. 49N.
 .32 caliber, 3¼, 4¼ and 6-inch, nickeled.........29 00

MILITARY REVOLVERS

Model 1905

Made with solid frame, swing-out cylinder, double action, 6 shot, same as Model 1902, except it has large checkered wood handle; uses .38 long Colt or .38 S. & W. Special cartridges.

Length of barrel for .38 cal. 4, 5 and 6-in. Also supplied to take chester Rifle cartridge, weight 29½ounces.

No. 53. .32 caliber (32 Win.), 4 in., 5 in., or 6 in., blued...\$32 50 No. 53N. .32 caliber (32 Win.), 4 in., 5 in., or 6 in., nickeled. 32 50 No. 54. .38 caliber, Long Colt or S. & W. cartridge, blued 32 50 No. 54N. .38 caliber, Long Colt or S. &W. cartridge, nickeled 32 50

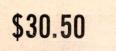


mobel

Fitted with Special Target Sights

This arm is similar in every way to Model 1903, hand ejector; fitted with target sights and target stocks, uses the popular ammunition, 22 short, long, and long rifle black or smokeless cartridges, weight

23 ounces, 6-inch barrel. No. 1911T. .22 caliber, 6 inches, blued......\$33 00



REGULATION POLICE MODEL

The Regulation Police is made with the solid frame, swing-out cylinder, double action, 5 shot, same style as model 1905, except it has the light weight

frame, checkered wool handles, uses the regular 38 Smith & Wesson Cartridge; 4-inch barrel, blued finish. No. 55. .38 caliber, Regulation Police, 4-inch barrel, blued finish.


Price\$30 50

MILITARY TARGET MODEL REVOLVER

Target Sights

This is the most popular target model revolver among the revolver club members. It is especially designed for target use, having full equipment with best target sights, large target wood handles checkered, solid frame same as Model 1905, swing-out cylinder, 6 shot, checkered trigger, uses .38 S. & W. special smokeless and special target sharp shoulder cartridges, 6-inch barrel, blued finish.

No. 169. .38 caliber, 6-inch barrel, blued......\$37 25



Jointed Frame, Automatic Shell Ejector, 38. cal. using Regular 38 S. & W. Cartridge, 3¼, 4 and 6-inch Barrels, Blued or Nickel Finish, Black Rubber Stocks, weight about 18½ oz. 5-shot.

| No. 47. | Blue, 3 ¹ / ₄ , 4 and 6-inch\$29 | 00 |
|---------|--|----|
| No. 47N | Nickel, 3 ¹ / ₄ , 4 and 6-inch | 00 |

HAMMERLESS SAFETY

32 Caliber

This model Smith & Wesson is made with Automatic Shell Ejector, patent safety attachment, weight 14¼ ounces, uses regular .32 S. & W. cartridge, 3-inch barrel only, a very popular number.



29

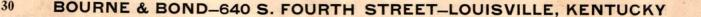
| No. 46. | .32 caliber, 3 inches, blued\$26 75 | ł., |
|----------|---------------------------------------|-----|
| No. 46N. | .32 caliber, 3 inches, nickeled 26 75 | |



Double Action, Solid Frame, Swing-Out Cylinder, 44 caliber using 44 S. & W. Special Cartridge, 6½-inch Barrel, Blued or Nickel Finish, Walnut Checkered Stock, weight 38½ oz., 6-shot. A very popular number for heavy work.

No. 57. Blue 44 caliber, 61/2 barrel\$36 75





COLT REVOLVERS

COLT .22 CALIBER AUTOMATIC TARGET PISTOL. WOODSMAN MODEL

A new Target model, 10-shot, automatic pistol, made for the .22 long rifle rim fire cartridges, 61/2-inch full blued barrel, checked English walnut stock, adjustable sights and safety locking mechanism. Length over all 101/2 inches, weight 28 ounces. All the advantages of a single shot target pistol, but automatic in action.

No. 22A. Price\$32 00 Extra Magazine 2 00

POCKET POSITIVE DOUBLE ACTION



This revolver is equipped with a positive lock which is arranged between the face of the hammer and the frame, operatranged between the race of the hammer and at all other ing automatically only when the trigger is pulled and at all other times preventing the firing pin from coming in contact with the cartridge, thus insuring against accidental discharge. The frame is solid and jointless and by pulling back the slide on side of revolver the hinged cylinder is released and the empty shells may be simultaneously ejected by one movement of the ejector rod.

Furnished with 21/2, 31/2 or 6-in. blued barrel at same price. Cylinder holds cartridges of the following sizes:

No. 1. For .32 long Colt. Using both .32 short and long Colt cartridges\$26 50 No. 2. For .32 Police Positive. Also .32 S. & W. short and long

cartridges\$26 50

POLICE POSITIVE .32 CALIBER



It is made with a jointless solid frame and simultaneous side ejector and the new positive safety lock. "The revolver with a grip." Light, compact, high velocity

and penetration, and very accurate. An ideal pocket or house arm. Adopted by the Police Departments of the principal cities of the United States and Canada. Checked wood stock, six shots, length of barrel, $2\frac{1}{2}$, 4, 5 and 6 inches; weight with 4-in. barrel, 20 ounces; over all length with 4-in. barrel, $8\frac{1}{4}$ in.

No. 3. .32 long Colt. Using both .32 short Colt and .32 long Colt cartridges\$27 00

No. 4. .32 Colt Police Positive. Also .32 S. & W. short and long\$27 00 THERE SHOULD BE A DEPENDABLE REVOLVER IN EVERY HOME-ONE THAT WILL FUNCTION WHEN YOU NEED IT. BE PREPARED!

POLICE POSITIVE SPECIAL

This revolver uses the 38 long and short Colt, also the .38 S. & W. special and .38 Colt special cartridges, but is lighter and more compact than any revolver made to handle this powerful ammunition.

Six shot, 4, 5 or 6-inch

barrel, blued finish, checked wood stocks. Weighs 22 ounces with 4-inch barrel. ted with the Colt Positive Lock.

No. 5S. .38 caliber Police Positive Special......\$28 50 No. 5R. For .32-20 Rifle Cartridges 28 50

OFFICIAL POLICE

An arm without an equal. Medium in size and weight, simple yet strong and absolutely reliable. The Colt Positive Lock removes every liability of an accidental discharge. making it a perfect arm



for house and constant use. Six shots 4, 5 or 6 inch barrels, blued finish, checked wood stock, weight 34 ounces.

No. 12. Chambered for .32-20 rifle cartridge\$30 00 No. 14. For .38 long or short Colt's, .38 S. & W. Special, also .38

Colt Special cartridges for use in the same revolver..\$30 00

No. 14F. For .41 Colt's cartridges, either long or short.... 30 00

NEW SERVICE DOUBLE ACTION REVOLVER

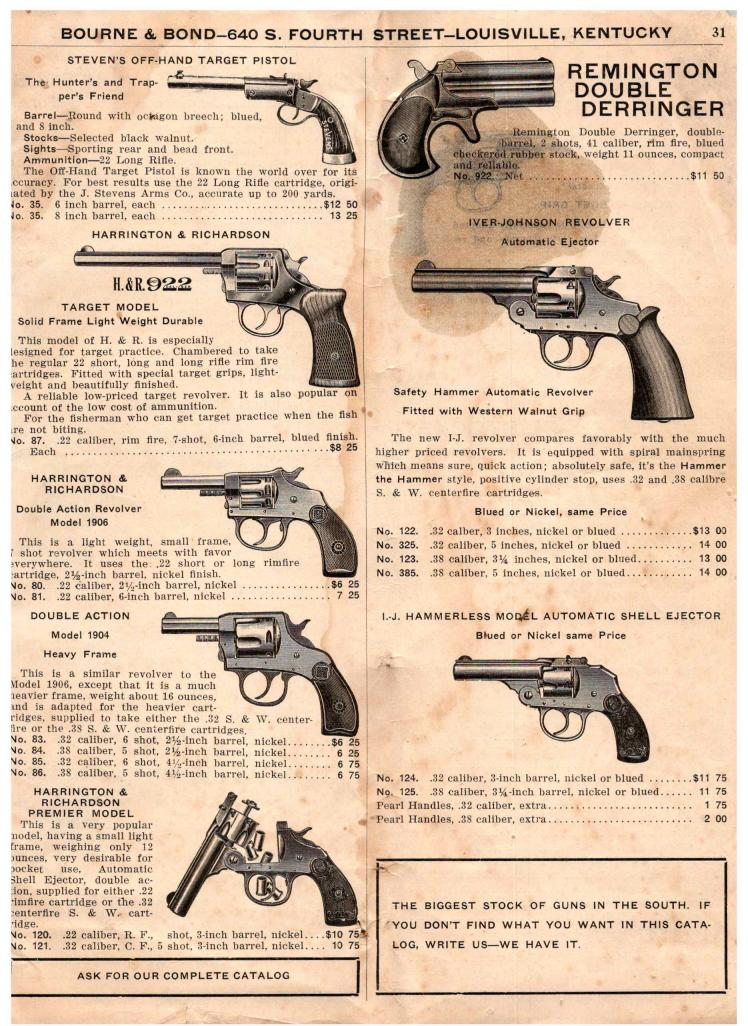
A heavy particularly strong and serviceable arm, made in large calibers. Adopted by military organizations and mounted police. A most excellent weapon for hunters and campers. Six shot. $4\frac{1}{2}$, $5\frac{1}{2}$, or $7\frac{1}{2}$ -inch barrels, weight with 4 inch barrel, 39 ounces.



| No. | 8. | .38-40. Rifle cartridges\$3 | 4 00 |
|-----|-----|---|------|
| No. | 9. | .44-40. Rifle cartridges 3 | 4 00 |
| No. | 10. | .44 Russian. Full, midrange or gallery load 3 | 4 00 |
| No. | 11. | .45 Colt's. Full, medium or gallery load 3 | 4 00 |

THE BIGGEST STOCK OF GUNS IN THE SOUTH. IF YOU DON'T FIND WHAT YOU WANT IN THIS CATALOG, WRITE US-WE HAVE IT.

WIFE AND CHILDREN AT HOME WITHOUT PROTECTION IS NEGLECT





WALNUT TARGET GRIP

32

No.

No.

This model of the H. & R. is especially adapted for target shooting and is very accurate and reliable, at a moderate price.

For the fishing and hunting trip it can be used to advantage and at the same time a fine arm for target practice. It uses regular .22 short, long and long rifle cartridges. With this style of ammunition it gives a great deal of shooting at a very small expense. Fitted with Special H. & R. Target Grips Automatic Shell Ejector. Absolutely safe, reliable, light weight, and effective.

COLT PEARL STOCKS

GENUINE COLT PEARL, WITH COLT MONOGRAM

B & B

| 1 | Stocks for Colt New Service | \$18 | 75 |
|----|---|------|----|
| 2 | Stocks for Colt Army Special | 11 | 50 |
| 3 | Stocks for Colt Officers' Model Target | 11 | 50 |
| 4 | Stocks for Colt Police Positive 32 and 38 | 8 | 00 |
| 5 | Stocks for Colt Police Positive Special | 8 | 00 |
| 6 | Stocks for Colt Police Positive | 8 | 00 |
| 7 | Stocks for Colt Pocket Positive | 6 | 25 |
| 8 | Stocks for Colt Auto. 38 Military | 10 | 50 |
| 9 | Stocks for Colt Auto. Pocket 38 Cal | 10 | 50 |
| 10 | Stocks for Colt Auto. 380 and 32 Cal | 7 | 50 |
| 11 | Stocks for Colt Auto, 25 Cal | 6 | 00 |

B. & B. FANCY PEARL STOCKS, WITHOUT MONOGRAM

Plain Finsh

| 12 | For 32 or 38 S. & W. Hammerless | \$2 | 00 |
|----|---|-----|----|
| 13 | For 32 S. & W. Hand Ejector (Mod. 1903) | 2 | 10 |
| 14 | For 38 S. & W. M. & P. (Special) | 5 | 00 |
| 15 | For 38 S.*& W. M. & P. (Spec.) Round Handle Mod. 1902 | 3 | 50 |
| 16 | For 45 S. & W. M. 1917 | 6 | 00 |
| 17 | For 44 S. & W. Military. M-1908 | 6 | 00 |
| 18 | For 25 cal. Colt Auto | 3 | 00 |
| 19 | For 32 or 380 cal. Colt Auto | . 4 | 00 |
| 20 | For 38 Colt Pocket Mod | 6 | 00 |
| 21 | For 45 Colt Auto | 11 | 25 |
| 22 | For 32 Colt Pocket Positive | 2 | 50 |
| 23 | For 32 Colt Police Positive | 4 | 25 |
| 24 | For 38 Colt Police Positive Special | 4 | 25 |
| 25 | For Colt Army Special | 6 | 00 |
| 26 | For Colt New Service | 10 | 50 |
| 27 | For 32 or 38 H. & R. | | 75 |
| 28 | For 32 or 38 H. & R. Auto. Ejector | 1 | 75 |
| 29 | For 22 oc 32 H. & R. Premier | 1 | 75 |
| 30 | For 32 or 38 Iver-Johnson D. A. | 1 | 75 |
| 31 | For 32 or 38 Iver-Johnson, Auto. Ejector Model | 1 | 75 |
| | | | |

COLT AUTOMATIC PISTOLS

The style and principle of the automatic action in all caliber are identical.

The pulling of the trigger and the utilizing of the recoil explodes the cartridge, ejects the empty shell, and places a frest cartridge in the chamber. This movement takes place with great rapidity, it being possible to fire 5 shots per second.

The magazine which is removable is concealed in the handl of the pistol and the several different sizes of cartridges are th rimless, smokeless type, and are made with both soft point an metal cased bullets. The hammerless models are equipped with two safeties to prevent accidental discharge.

HAMMERLESS POCKET MODEL .25 CALIBER



1 0

Extra Magazines, each..... 1 00 ·

HAMMERLESS POCKET MODEL .32 CALIBER

| Of the same con- |
|---|
| struction and ac- |
| tion as the .25 cal- |
| iber. Weights 23 |
| ounces, 3 ³ / ₄ -inch |
| barrel. Length over |
| all 63/4 inches Mag- |
| azine capacity 8 |
| cartridges. Blued |
| finish, checked |
| wood stocks. |
| |



 No. 30.
 .32 caliber. Each
 \$20 5

 Extra Magazines. Each
 1 0

HAMMERLESS POCKET MODEL .380 CALIBER

The action, size, and weight of this pistol is the same as th .32 caliber. Shoots a special, smokeless, rimless cartridge. Mag azine capacity 7 cartridges.

| No. 380. | .380 | caliber. | Blued | finish, | checked | wood | stocks. |
|----------|------|----------|-------|---------|---------|------|---------|
| Each | | | | | | | \$20 |

Extra Magazines. Each

CALIBER .45—GOVERNMENT MODEL (With Grip and Slide Lock Safeties.)

Spectifications:

Capacity of Magazine, 7 shots; length of barrel, 5 inches only; length overall, 8½ inches; weight, 39 ounces; finish, full blued, with checked Walnut stocks.

This new Colt Automatic Pistol, caliber .45 (known as the Government Model), was officially adopted by

the United States Government after years of searching invest gation and the most rigid tests of American and foreign makes at is the most powerful Automatic Pistol made, and proved it superiority over all others in accuracy, reliability, simplicity apdurability.

REMEMBER! LAW REQUIRES REVOLVERS SENT BY EXPRESS ONLY